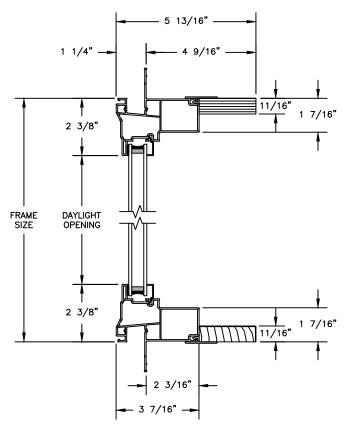
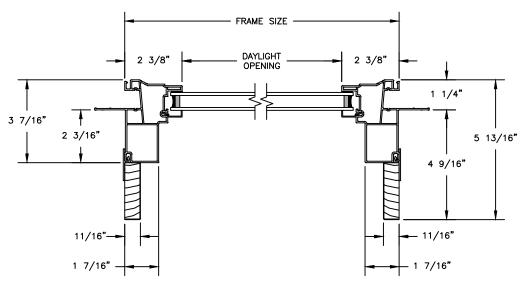
SECTION DETAILS SCALE: 3" = 1'-0"



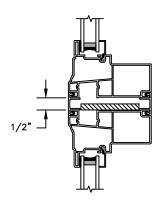
HEAD JAMB & SILL



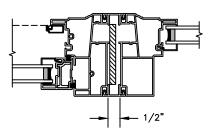
JAMBS

SECTION DETAILS: MULLIONS

SCALE: 3" = 1'-0"



HORIZONTAL 1/2" MULLION RADIUS/OPERATOR

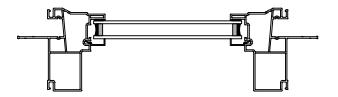


VERTICAL 1/2" MULLION OPERATOR/RADIUS

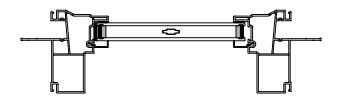
Next Dimension Classic Series

RADIUS - SINGLE HUNG SECTION DETAILS : DIVIDED LITE OPTIONS

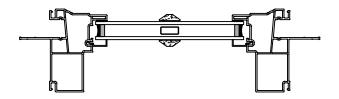
SCALE: 3" = 1'-0"



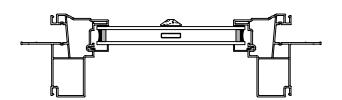
INSULATING GLASS



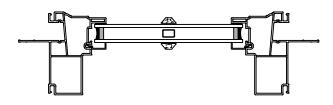
3/4" PROFILED INNERGRILLE



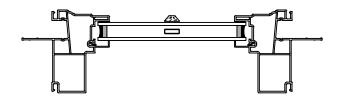
7/8" PUTTY WDL WITH INNERBAR



WITH 13/16" FLAT INNERGRILLE



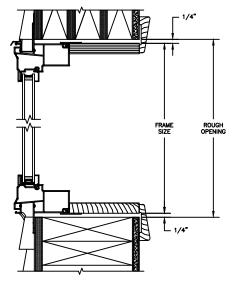
5/8" PUTTY WDL WITH INNERBAR



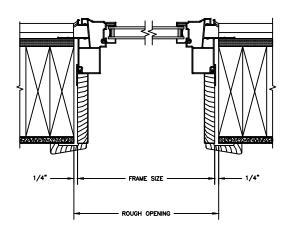
5/8" PUTTY WDL (EXTERIOR ONLY) WITH 5/8" FLAT INNERGRILLE

SECTION DETAILS: CONSTRUCTION

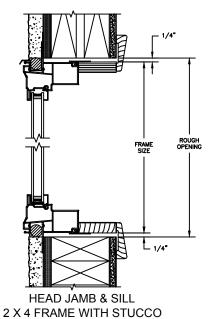
SCALE: 2" = 1'-0"

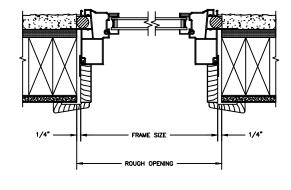


HEAD JAMB & SILL 2 X 6 FRAME WITH SIDING



JAMBS 2 X 6 FRAME WITH SIDING





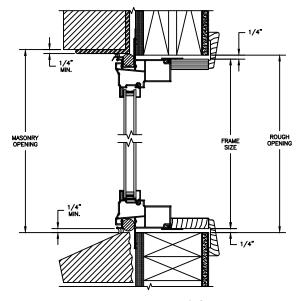
JAMBS 2 X 4 FRAME WITH STUCCO

NOTE

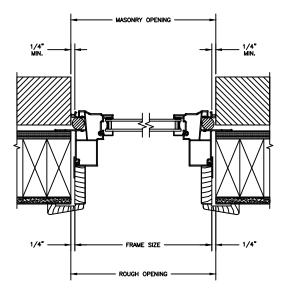
THE ABOVE WALL SECTIONS REPRESENT TYPICAL WALL CONDITIONS, THESE DETAILS ARE NOT INTENDED AS INSTALLATIONS INSTRUCTIONS. PLEASE REFER TO THE INSTALLATION INSTRUCTIONS PROVIDED WITH THE PURCHASED UNITS.

SECTION DETAILS : CONSTRUCTION

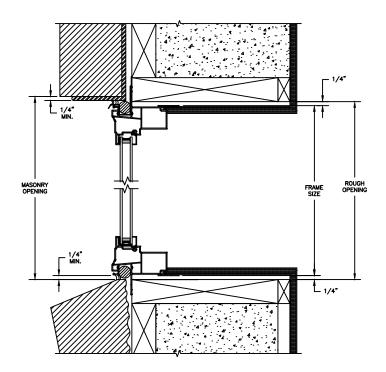
SCALE: 2" = 1'-0"



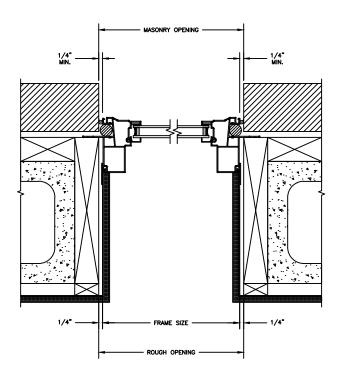
HEAD JAMB & SILL 2 X 4 FRAME WITH BRICK VENEER



JAMBS
2 X 4 FRAME WITH BRICK VENEER



HEAD JAMB & SILL 8" CONCRETE BLOCK WALL WITH BRICK VENEER



JAMBS 8" CONCRETE BLOCK WALL WITH BRICK VENEER

NOTE :

THE ABOVE WALL SECTIONS REPRESENT TYPICAL WALL CONDITIONS, THESE DETAILS ARE NOT INTENDED AS INSTALLATIONS INSTRUCTIONS. PLEASE REFER TO THE INSTALLATION INSTRUCTIONS PROVIDED WITH THE PURCHASED UNITS.