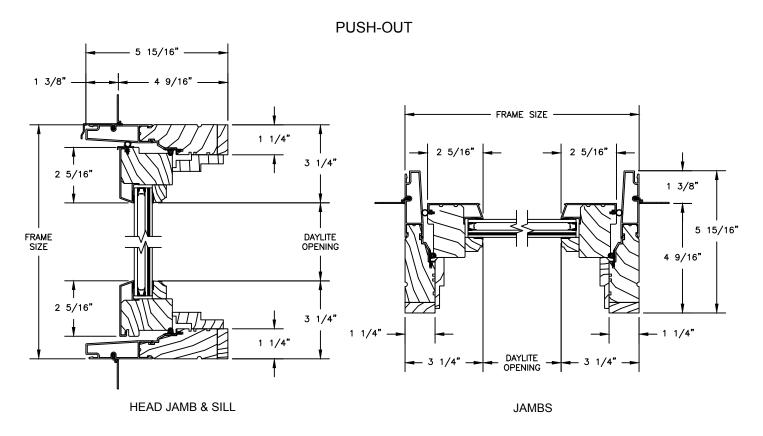
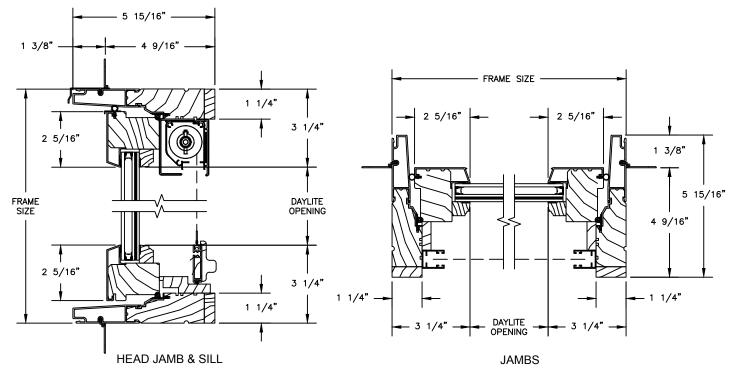
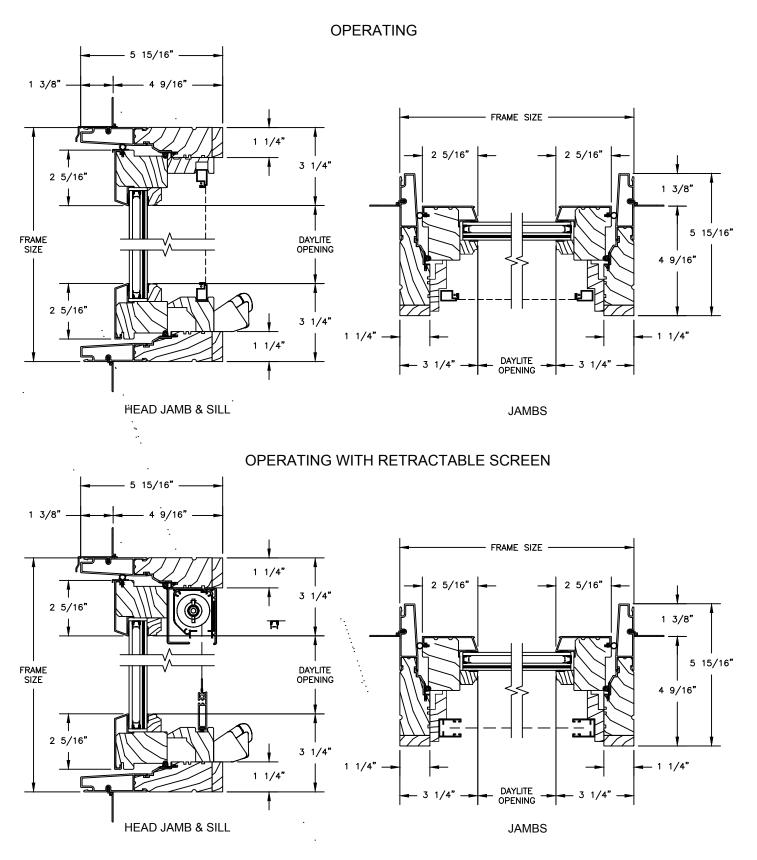
SECTION DETAILS : OPERATING SCALE: 3" = 1'-0"



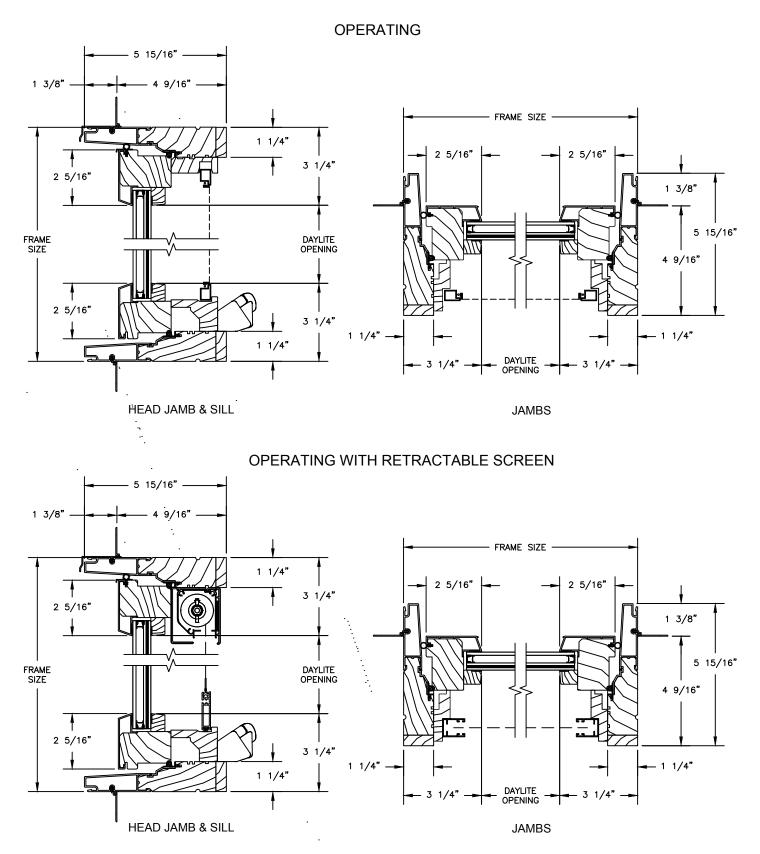
PUSH-OUT WITH RETRACTABLE SCREEN



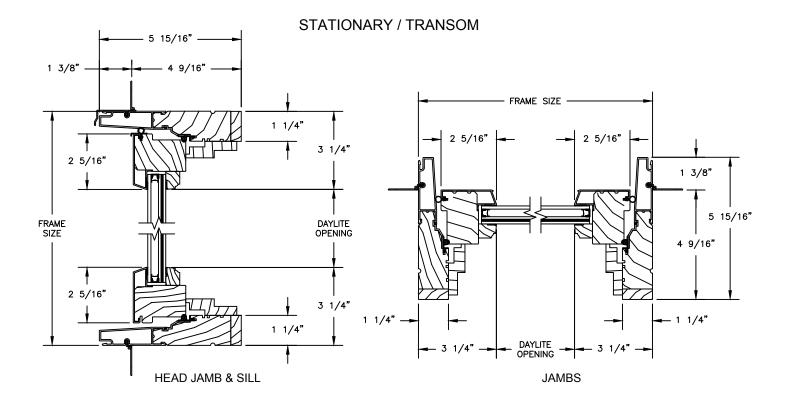
SECTION DETAILS : OPERATING SCALE: 3" = 1'-0"



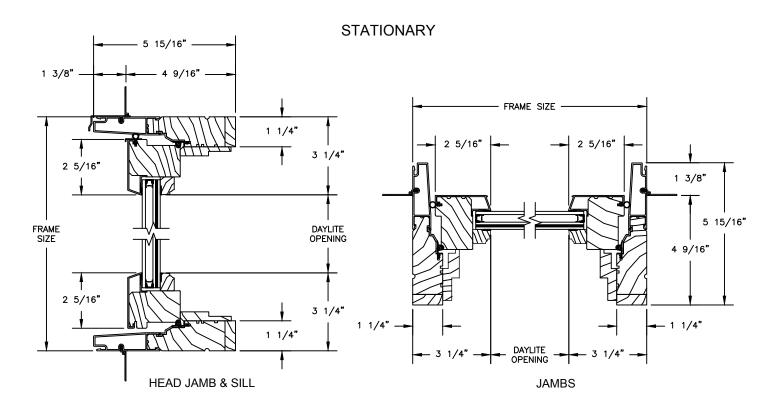
SECTION DETAILS : OPERATING WITH CONTEMPORARY STOPS SCALE: 3" = 1'-0"



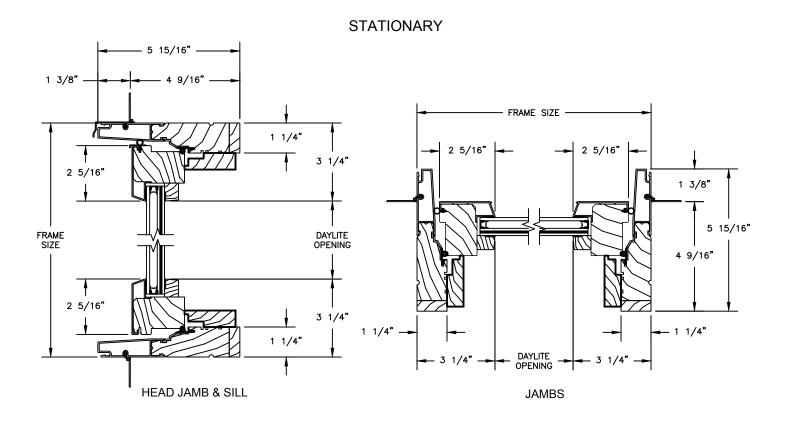
SECTION DETAILS : STATIONARY / TRANSOM SCALE: 3" = 1'-0"



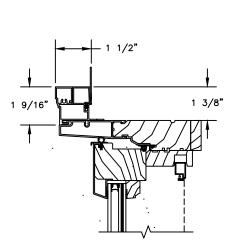
SECTION DETAILS : STATIONARY SCALE: 3" = 1'-0"



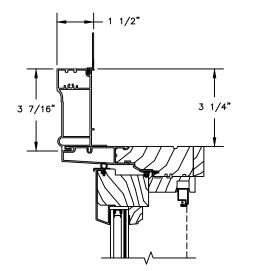
SECTION DETAILS : STATIONARY WITH CONTEMPORARY STOPS SCALE: 3" = 1'-0"

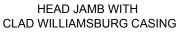


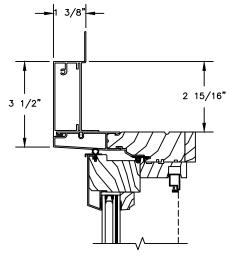
SECTION DETAILS : CASING OPTIONS SCALE: 3" = 1'-0"



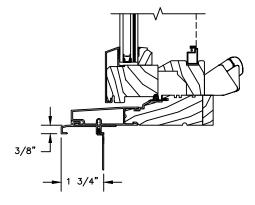
HEAD JAMB WITH CLAD BRICKMOULD CASING

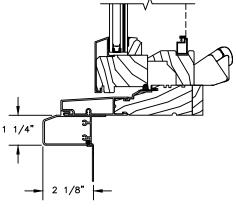


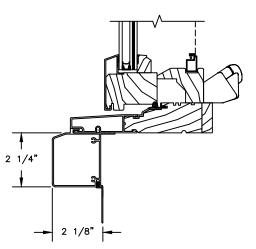




HEAD JAMB WITH 3 1/2"CLAD FLAT CASING

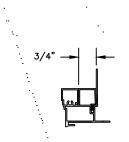






SILL WITH 3/8" CLAD SUBSILL

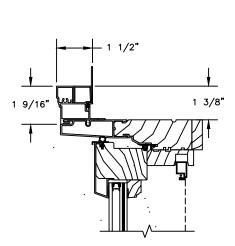
SILL WITH 1 1/4" CLAD SUBSILL



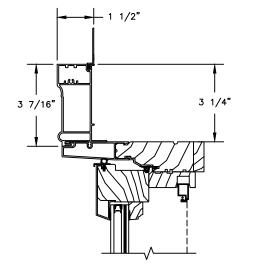
CLAD BRICKMOULD CASING WITH OPTIONAL J-CHANNEL COVER

SILL WITH 2 1/4" CLAD SUBSILL

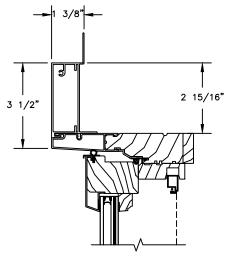
SECTION DETAILS : CASING OPTIONS SCALE: 3" = 1'-0"



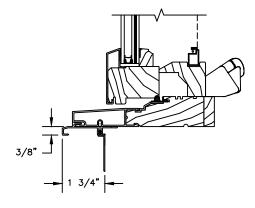
HEAD JAMB WITH CLAD BRICKMOULD CASING

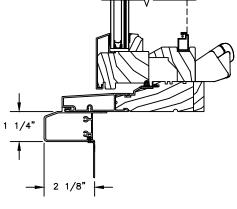


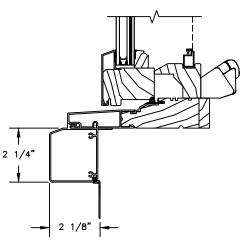
HEAD JAMB WITH CLAD WILLIAMSBURG CASING



HEAD JAMB WITH 3 1/2"CLAD FLAT CASING





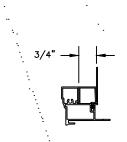


SILL WITH

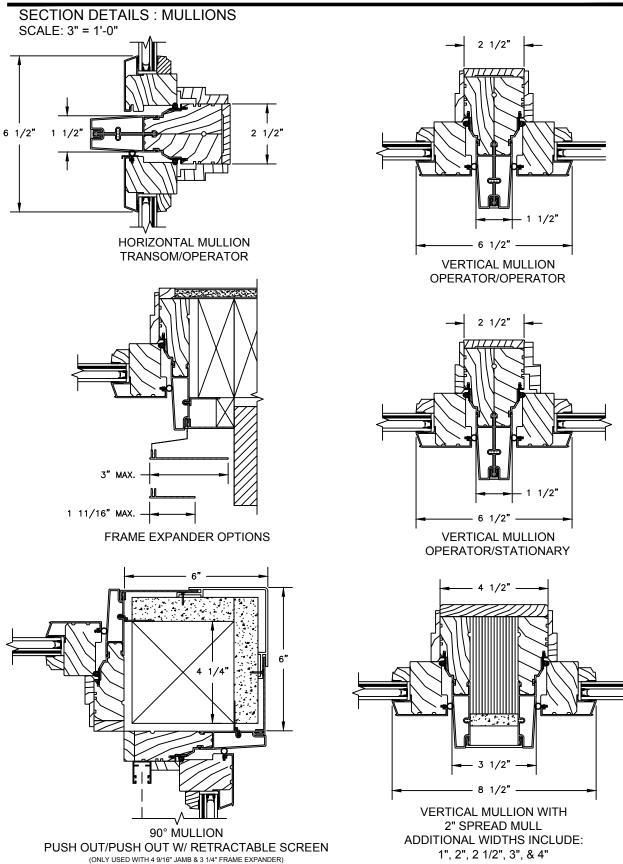
2 1/4" CLAD SUBSILL

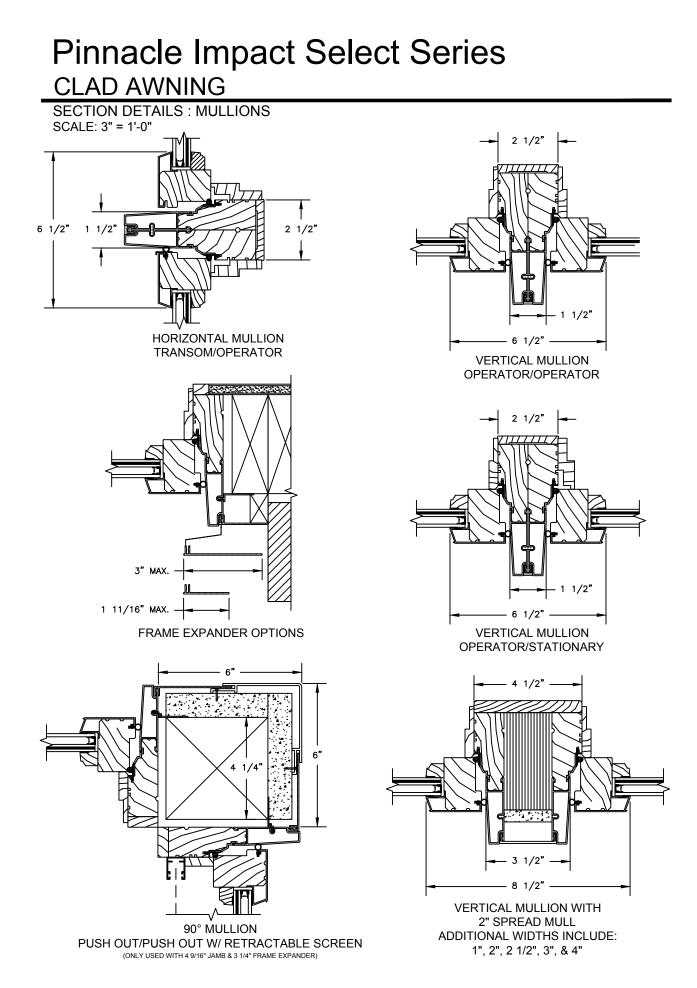
SILL WITH 3/8" CLAD SUBSILL

SILL WITH 1 1/4" CLAD SUBSILL



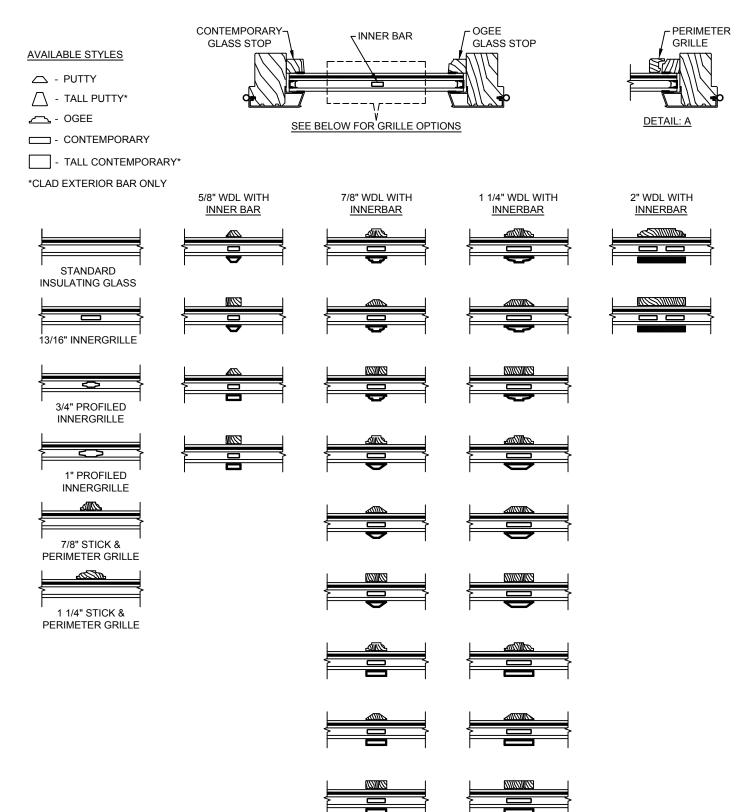
CLAD BRICKMOULD CASING WITH OPTIONAL J-CHANNEL COVER





NOTE : FOR INFORMATION ON STRUCTURAL MULLIONS REFER TO THE PRODUCT PERFORMANCE AND INFORMATION SECTION.

SECTION DETAILS : GLASS STOP & DIVIDED LITE OPTIONS SCALE: 3" = 1'-0"

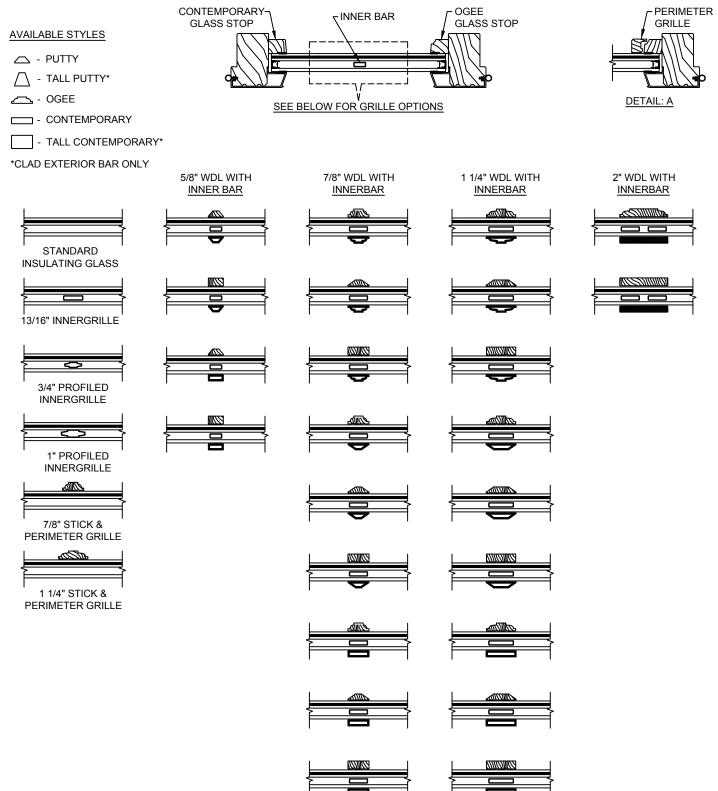


NOTE:

* ALL WDL OPTIONS CAN BE ORDERED WITH OR WITHOUT INNER BAR

* PERIMETER GRILLES ONLY AVAILABLE IN THE 7/8" AND 1 1/4" OGEE STYLE GLASS STOP (SEE DETAIL: A)

SECTION DETAILS : GLASS STOP & DIVIDED LITE OPTIONS SCALE: 3" = 1'-0"

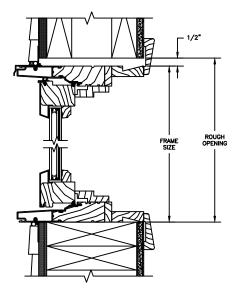


NOTE:

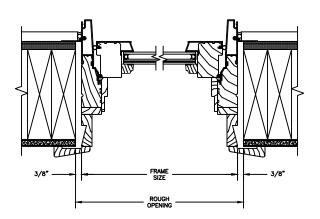
* ALL WDL OPTIONS CAN BE ORDERED WITH OR WITHOUT INNER BAR

* PERIMETER GRILLES ONLY AVAILABLE IN THE 7/8" AND 1 1/4" OGEE STYLE GLASS STOP (SEE DETAIL: A)

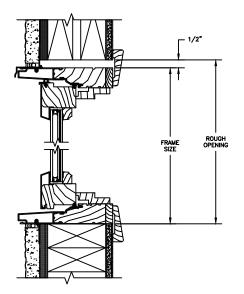
SECTION DETAILS : CONSTRUCTION SCALE: 2" = 1'-0"



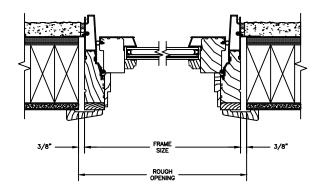
HEAD JAMB & SILL 2 X 6 FRAME WITH SIDING



JAMBS 2 X 6 FRAME WITH SIDING



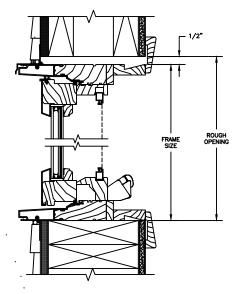
HEAD JAMB & SILL 2 X 4 FRAME WITH STUCCO



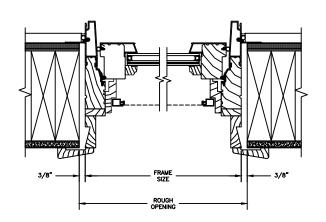
JAMBS 2 X 4 FRAME WITH STUCCO

NOTE : THE ABOVE WALL SECTIONS REPRESENT TYPICAL WALL CONDITIONS, THESE DETAILS ARE NOT INTENDED AS INSTALLATIONS INSTRUCTIONS. PLEASE REFER TO THE INSTALLATION INSTRUCTIONS PROVIDED WITH THE PURCHASED UNITS.

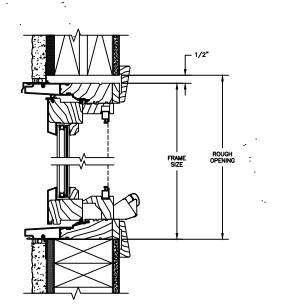
SECTION DETAILS : CONSTRUCTION SCALE: 2" = 1'-0"



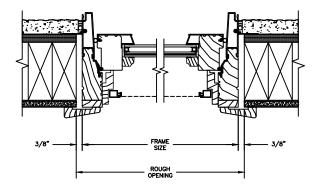
HEAD JAMB & SILL 2 X 6 FRAME WITH SIDING



JAMBS 2 X 6 FRAME WITH SIDING



HEAD JAMB & SILL 2 X 4 FRAME WITH STUCCO

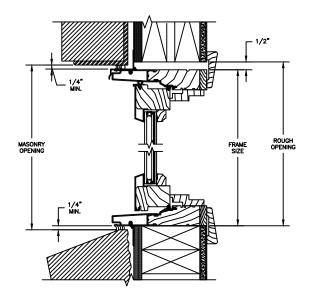


JAMBS 2 X 4 FRAME WITH STUCCO

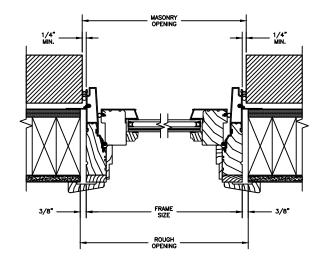
NOTE : THE ABOVE WALL SECTIONS REPRESENT TYPICAL WALL CONDITIONS, THESE DETAILS ARE NOT INTENDED AS INSTALLATIONS INSTRUCTIONS. PLEASE REFER TO THE INSTALLATION INSTRUCTIONS PROVIDED WITH THE PURCHASED UNITS.

:

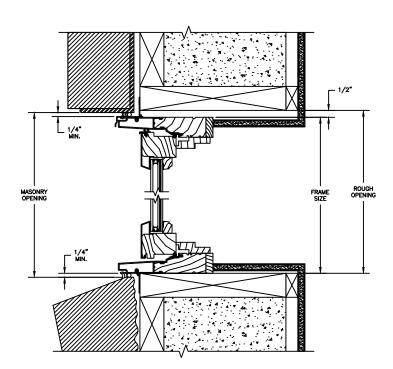
SECTION DETAILS : CONSTRUCTION SCALE: 2" = 1'-0"



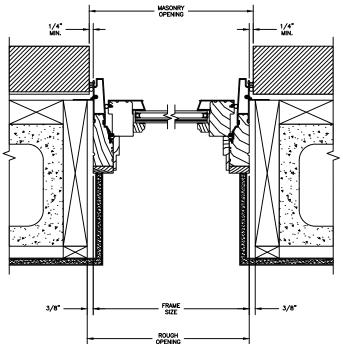
HEAD JAMB & SILL 2 X 4 FRAME WITH BRICK VENEER



JAMBS 2 X 4 FRAME WITH BRICK VENEER

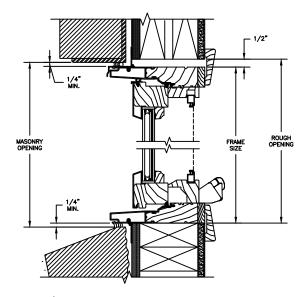


HEAD JAMB & SILL 8" CONCRETE BLOCK WALL WITH BRICK VENEER



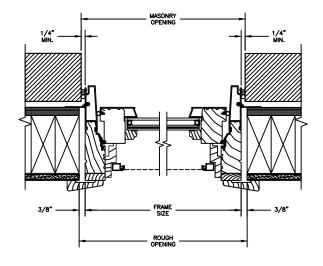
JAMBS 8" CONCRETE BLOCK WALL WITH BRICK VENEER

SECTION DETAILS : CONSTRUCTION SCALE: 2" = 1'-0"



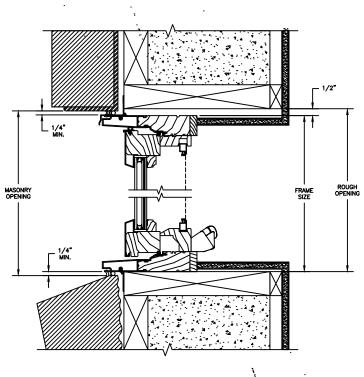
HEAD JAMB & SILL .2 X 4 FRAME WITH BRICK VENEER

÷



JAMBS 2 X 4 FRAME WITH BRICK VENEER

MASONR'



> JAMBS 8" CONCRETE BLOCK WALL WITH BRICK VENEER

HEAD JAMB & SILL 8" CONCRETE BLOCK WALL WITH BRICK VENEER