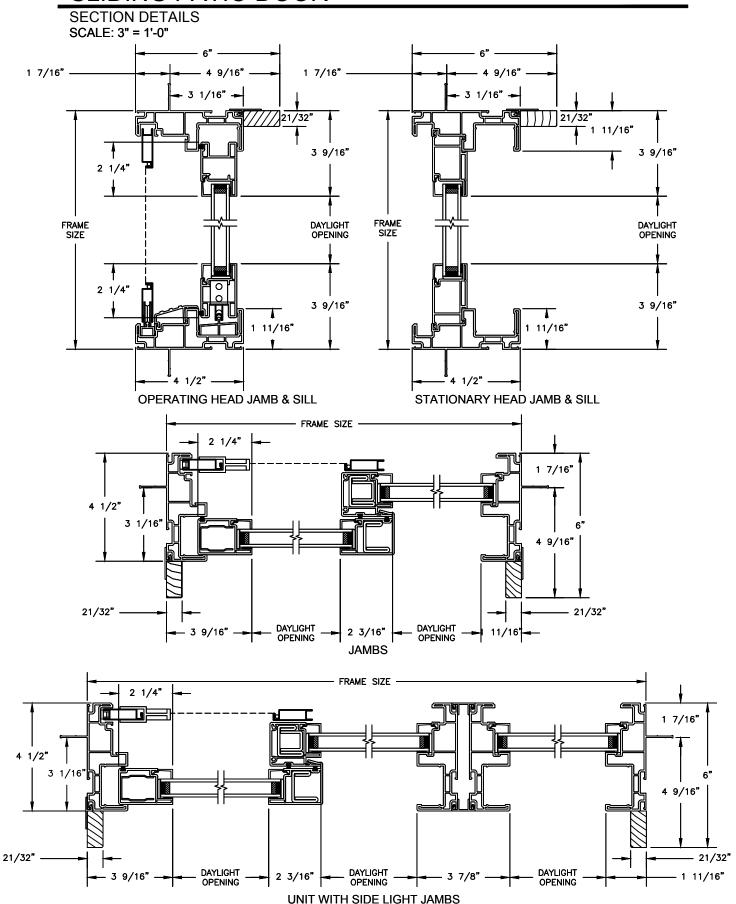
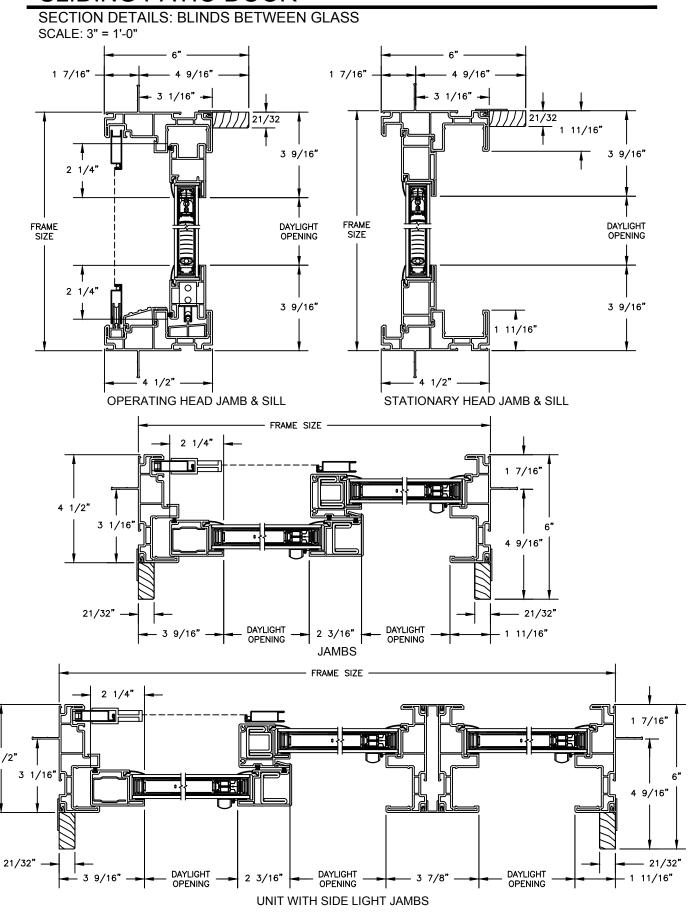
#### **Next Dimension Classic Series**

#### **SLIDING PATIO DOOR**

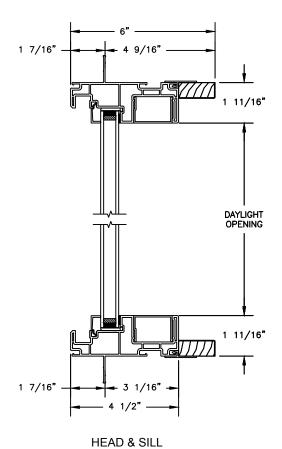


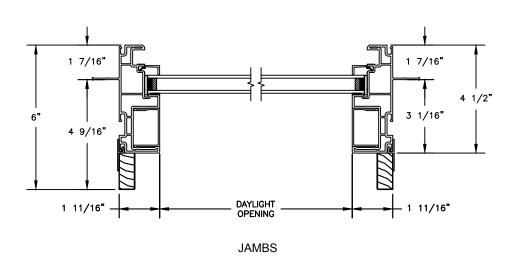
### **Next Dimension Classic Series**

#### **SLIDING PATIO DOOR**

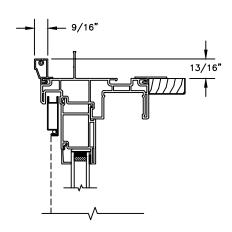


SECTION DETAILS: SIDELITE / TRANSOM SCALE: 3" = 1'-0"



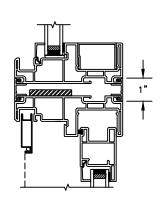


SECTION DETAILS: BRICKMOULD ACCESSORY SCALE: 3" = 1'-0"

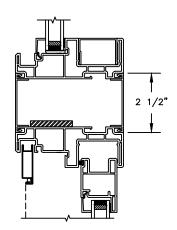


HEAD JAMB WITH BRICKMOULD ACCESSORY

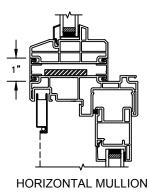
SECTION DETAILS: MULLIONS SCALE: 3" = 1'-0"



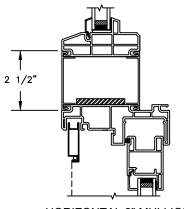
HORIZONTAL MULLION TRANSOM/OPERATOR



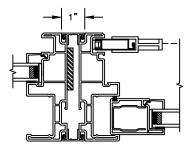
HORIZONTAL 2" MULLION TRANSOM/OPERATOR



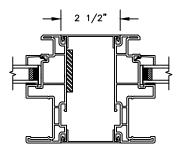
RADIUS/OPERATOR



**HORIZONTAL 2" MULLION** RADIUS/OPERATOR



**VERTICAL MULLION** SIDELIGHT/OPERATOR



**VERTICAL 2" MULLION** STATIONARY/SIDELIGHT

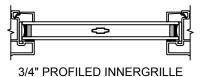
### **Next Dimension Classic Series**

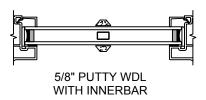
#### **SLIDING PATIO DOOR**

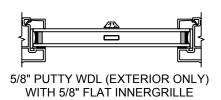
SECTION DETAILS: DIVIDED LITE OPTIONS

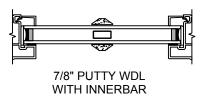
SCALE: 3" = 1'-0"







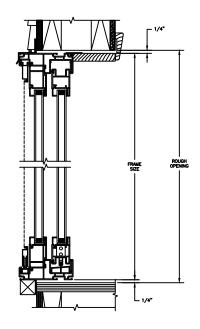




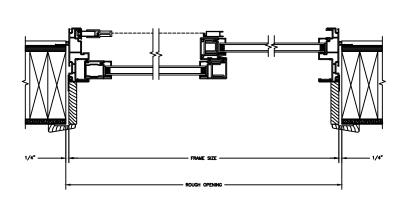


SECTION DETAILS: CONSTRUCTION

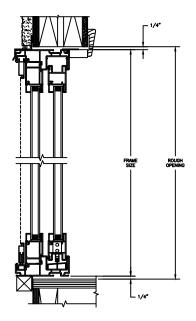
SCALE: 1 1/2" = 1'-0"



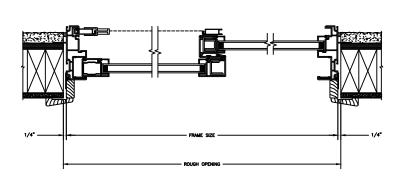
HEAD JAMB & SILL 2 X 6 FRAME WITH SIDING



JAMBS 2 X 6 FRAME WITH SIDING



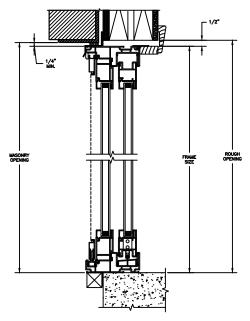
HEAD JAMB & SILL 2 X 4 FRAME WITH STUCCO



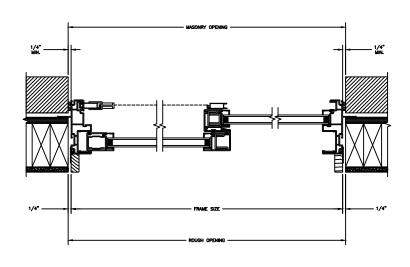
JAMBS 2 X 4 FRAME WITH STUCCO

SECTION DETAILS : CONSTRUCTION

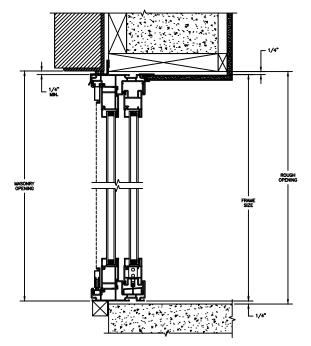
SCALE: 1 1/2" = 1'-0"



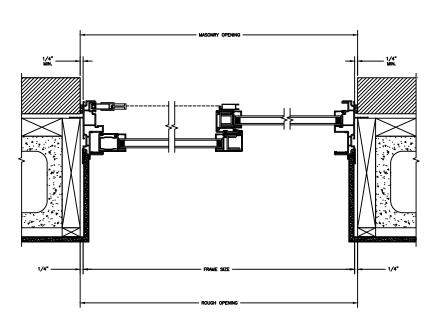
HEAD JAMB & SILL 2 X 6 FRAME WITH BRICK VENEER



JAMBS 2 X 6 FRAME WITH BRICK VENEER



HEAD JAMB & SILL 8" CONCRETE BLOCK WALL WITH BRICK VENEER



JAMBS 8" CONCRETE BLOCK WALL WITH BRICK VENEER