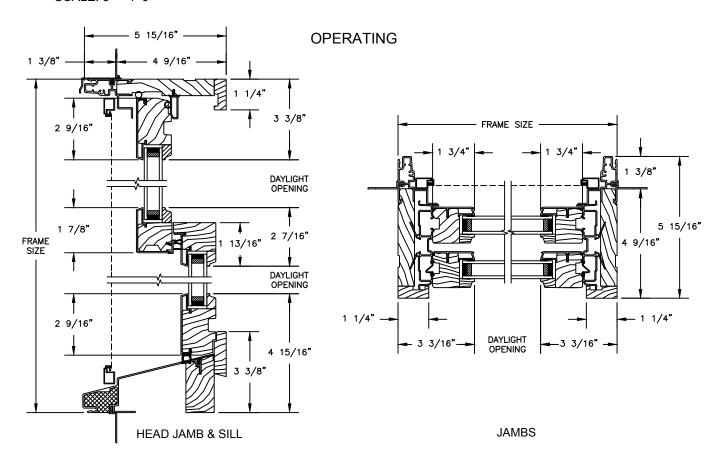
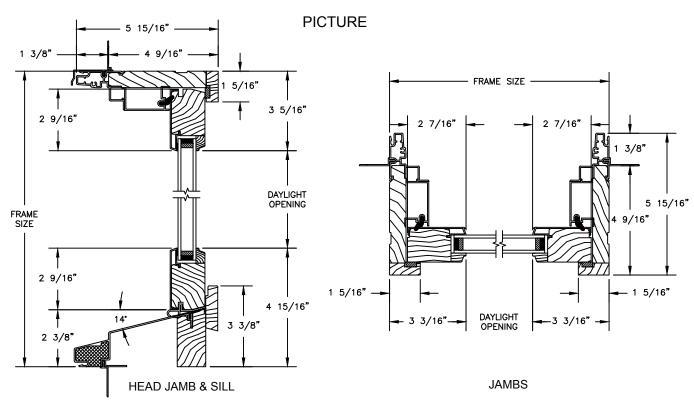
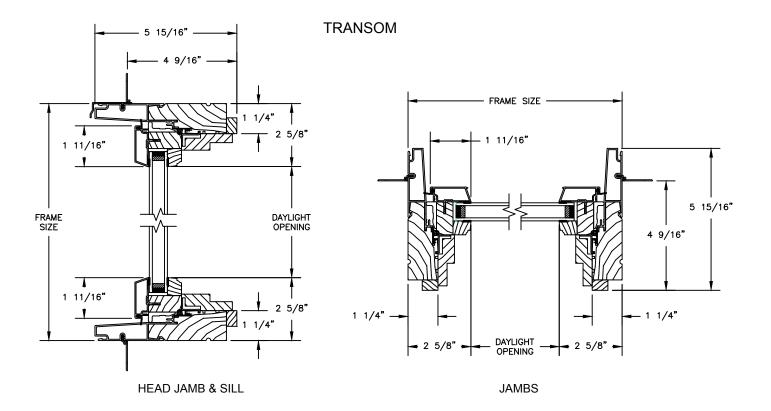
SECTION DETAILS : OPERATING / PICTURE SCALE: 3" = 1'-0"



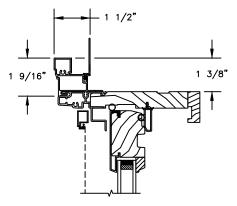


SECTION DETAILS : TRANSOM SCALE: 3" = 1'-0"

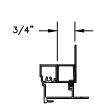


SECTION DETAILS : CASING OPTIONS

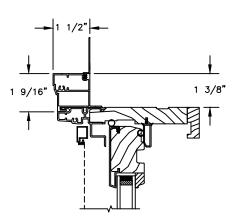
SCALE: 3" = 1'-0"



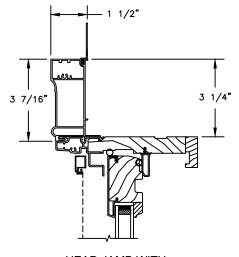
HEAD JAMB WITH CLAD 180 BRICKMOULD CASING



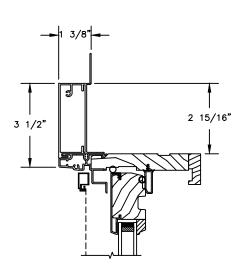
CLAD BRICKMOULD CASING WITH OPTIONAL J-CHANNEL COVER



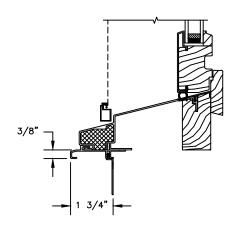
HEAD JAMB WITH CLAD SQUARE BRICKMOULD CASING



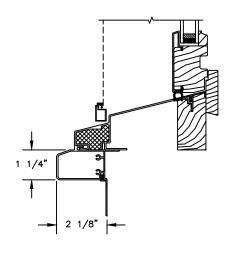
HEAD JAMB WITH CLAD WILLIAMSBURG CASING



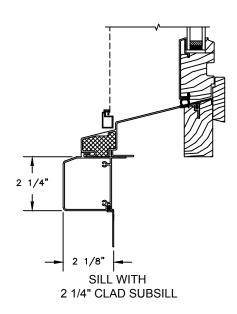
HEAD JAMB WITH 3 1/2" CLAD FLAT CASING



SILL WITH 3/8" CLAD SUBSILL

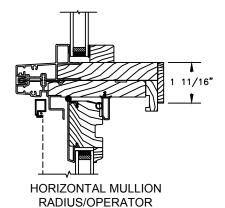


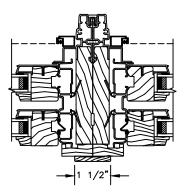
SILL WITH 1 1/4" CLAD SUBSILL



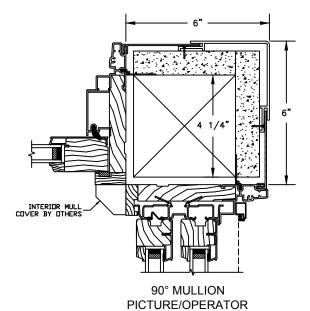
**SECTION DETAILS: MULLIONS** 

SCALE: 3" = 1'-0"

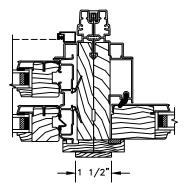




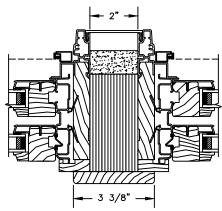
VERTICAL MULLION OPERATOR



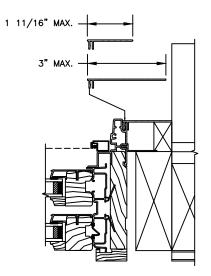
(ONLY USED WITH 4 9/16" JAMB & 3 1/4" FRAME EXPANDER)



VERTICAL MULLION OPERATOR/PICTURE



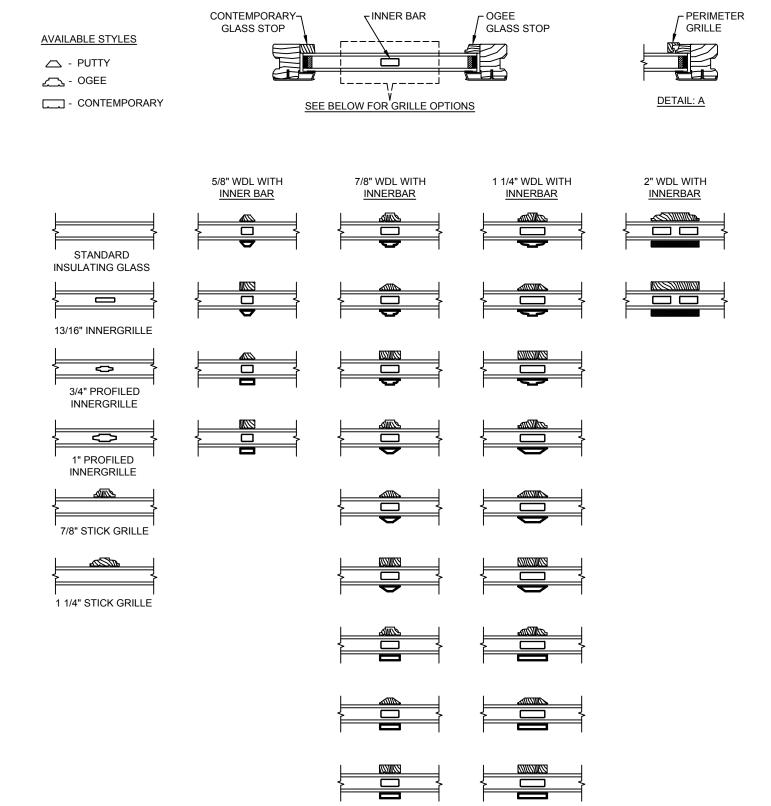
VERTICAL MULLION WITH 2" SPREAD MULL ADDITIONAL WIDTHS INCLUDE: 1", 2", 2 1/2", 3", & 4"



NOTE:
FOR INFORMATION ON STRUCTURAL MULLIONS REFER TO
THE PRODUCT PERFORMANCE AND INFORMATION SECTION.

SECTION DETAILS: DIVIDED LITE OPTIONS

SCALE: 3" = 1'-0"



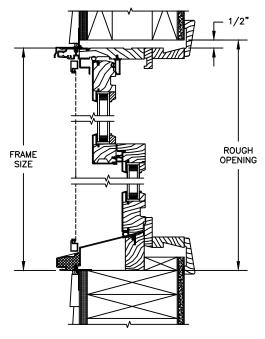
### NOTE:

<sup>\*</sup> ALL WDL OPTIONS CAN BE ORDERED WITH OR WITHOUT INNER BAR

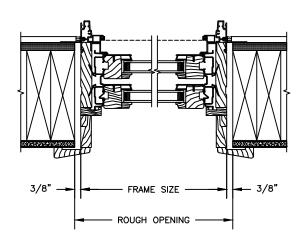
<sup>\*</sup> PERIMETER GRILLES ONLY AVAILABLE IN THE 7/8" AND 1 1/4" OGEE STYLE GLASS STOP (SEE DETAIL: A)

SECTION DETAILS : CONSTRUCTION

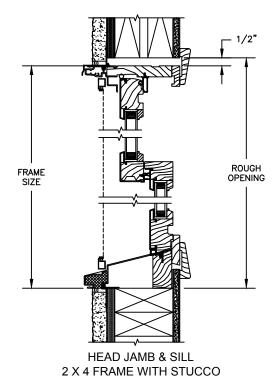
SCALE: 2" = 1'-0"

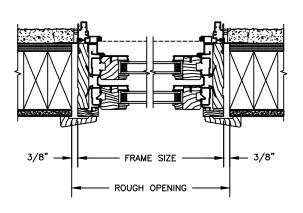


HEAD JAMB & SILL 2 X 6 FRAME WITH SIDING



HEAD JAMB & SILL 2 X 6 FRAME WITH SIDING



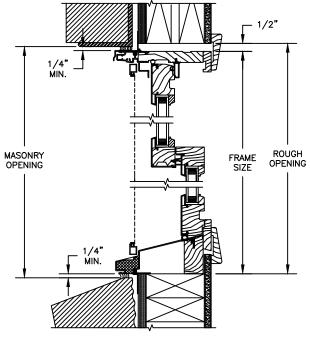


JAMBS 2 X 4 FRAME WITH STUCCO

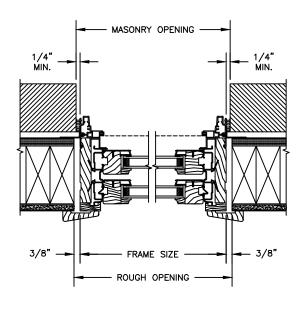
### NOTE:

THE ABOVE WALL SECTIONS REPRESENT TYPICAL WALL CONDITIONS, THESE DETAILS ARE NOT INTENDED AS INSTALLATIONS INSTRUCTIONS. PLEASE REFER TO THE INSTALLATION INSTRUCTIONS PROVIDED WITH THE PURCHASED UNITS.

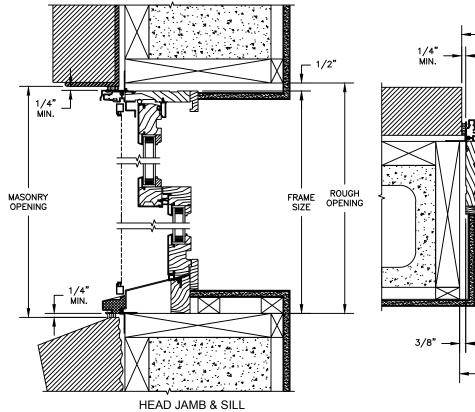
SECTION DETAILS : CONSTRUCTION SCALE: 2" = 1'-0"



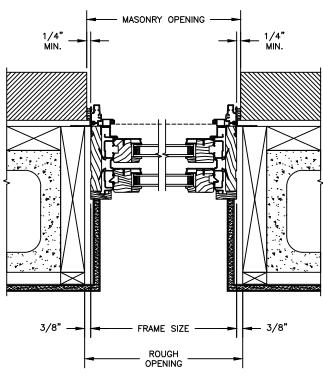
HEAD JAMB & SILL 2 X 4 FRAME WITH BRICK VENEER



JAMBS
2 X 4 FRAME WITH BRICK VENEER



HEAD JAMB & SILL 8" CONCRETE BLOCK WALL WITH BRICK VENEER



JAMBS 8" CONCRETE BLOCK WALL WITH BRICK VENEER

SECTION DETAILS : 30/45 DEGREES BAY SCALE: 2" = 1'-0"

