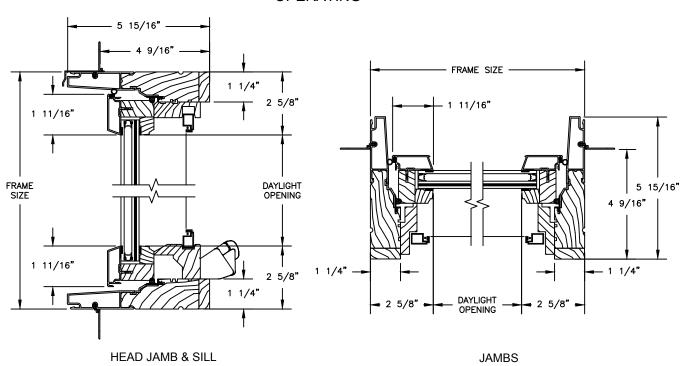
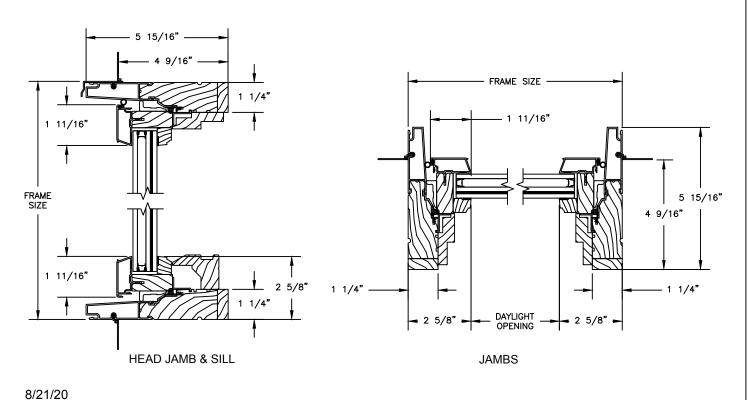
SECTION DETAILS : OPERATING / STATIONARY SCALE: 3" = 1'-0"

OPERATING

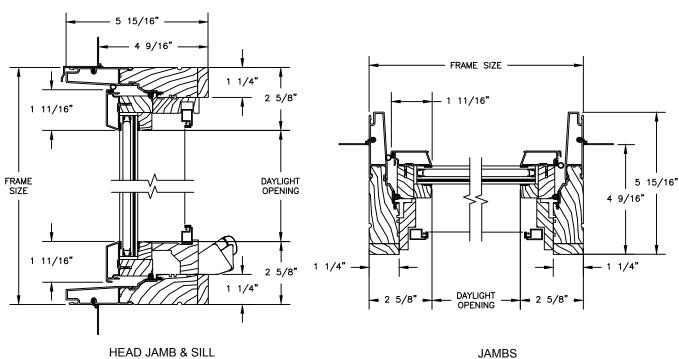


STATIONARY

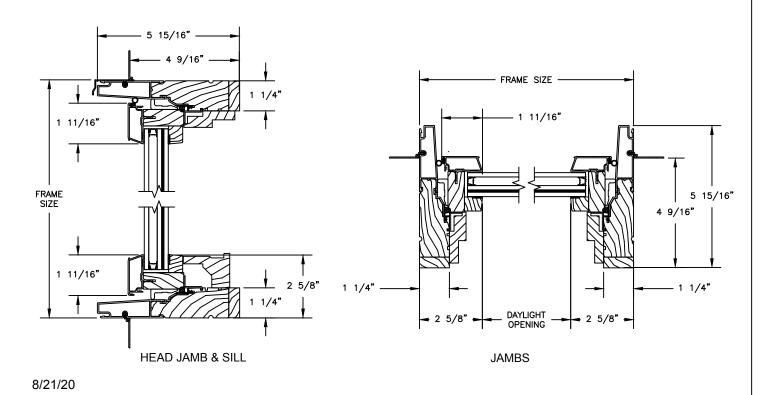


SECTION DETAILS : OPERATING / STATIONARY WITH CONTEMPORARY STOPS SCALE: 3" = 1'-0"

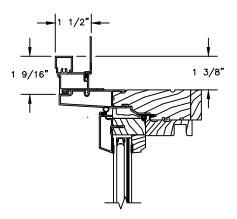
OPERATING



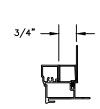
STATIONARY



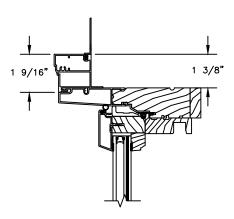
SECTION DETAILS : CASING OPTIONS SCALE: 3" = 1'-0"



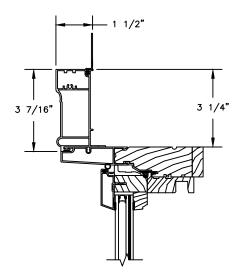
HEAD JAMB WITH CLAD 180 BRICKMOULD CASING



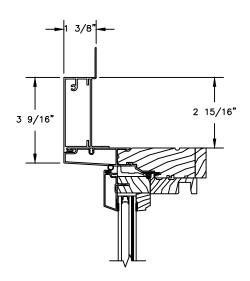
CLAD BRICKMOULD CASING WITH OPTIONAL J-CHANNEL COVER



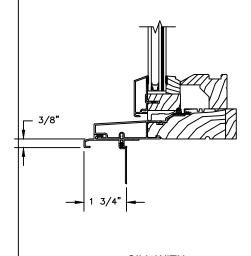
HEAD JAMB WITH CLAD SQUARE BRICKMOULD CASING



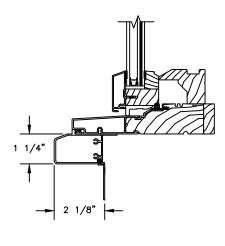
HEAD JAMB WITH CLAD WILLIAMSBURG CASING



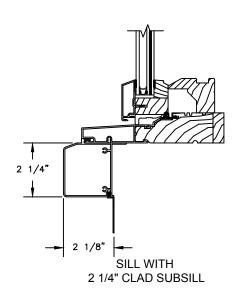
HEAD JAMB WITH 3 1/2" CLAD FLAT CASING



SILL WITH 3/8" CLAD SUBSILL 8/21/20

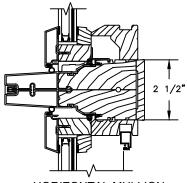


SILL WITH 1 1/4" CLAD SUBSILL

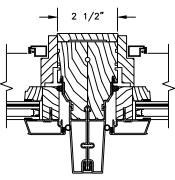


SECTION DETAILS : MULLIONS

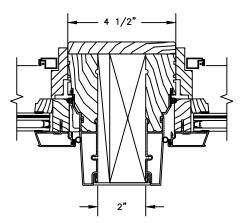
SCALE: 3" = 1'-0"



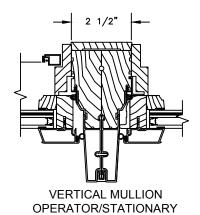
HORIZONTAL MULLION STATIONARY/OPERATOR



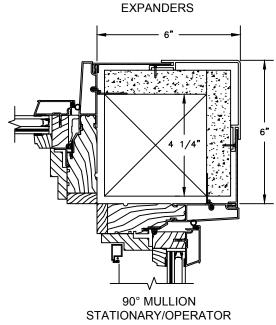
VERTICAL MULLION OPERATOR/OPERATOR



VERTICAL MULLION WITH 2" SPREAD MULL ADDITIONAL WIDTHS INCLUDE: 1", 2", 2 1/2", 3", & 4"



3" MAX.

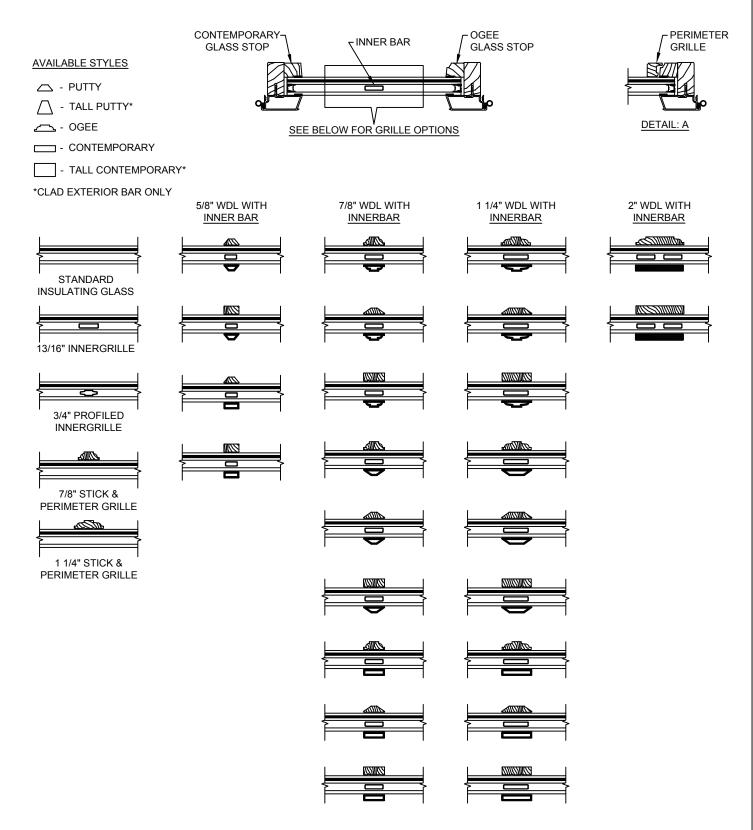


OPTIONAL FRAME

(ONLY USED WITH 4 9/16" JAMB & 3 1/4" FRAME EXPANDER)

SECTION DETAILS: DIVIDED LITE OPTIONS

SCALE: 3" = 1'-0"

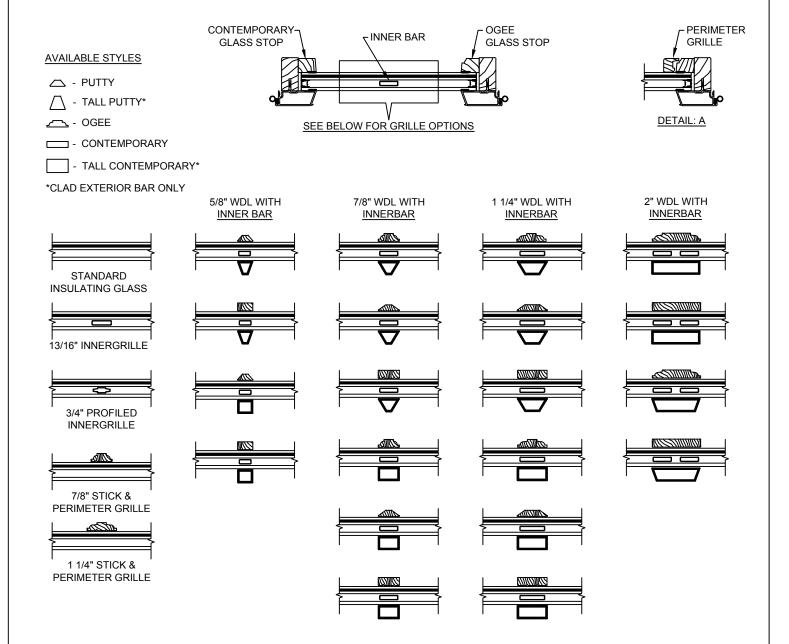


NOTE

^{*} ALL WDL OPTIONS CAN BE ORDERED WITH OR WITHOUT INNER BAR

^{*} PERIMETER GRILLES ONLY AVALIABLE IN THE 7/8" AND 1 1/4" OGEE STYLE GLASS STOP (SEE DETAIL: A)

SECTION DETAILS : DIVIDED LITE OPTIONS CONTINUED SCALE: 3" = 1'-0"



NOTE

^{*} ALL WDL OPTIONS CAN BE ORDERED WITH OR WITHOUT INNER BAR

^{*} PERIMETER GRILLES ONLY AVALIABLE IN THE 7/8" AND 1 1/4" OGEE STYLE GLASS STOP (SEE DETAIL: A) 8/21/20