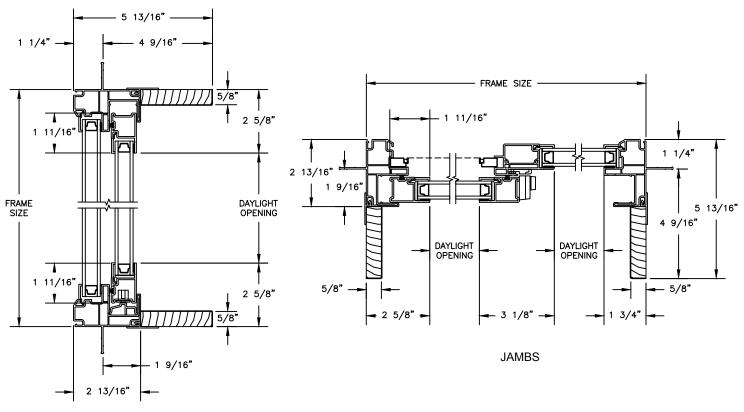
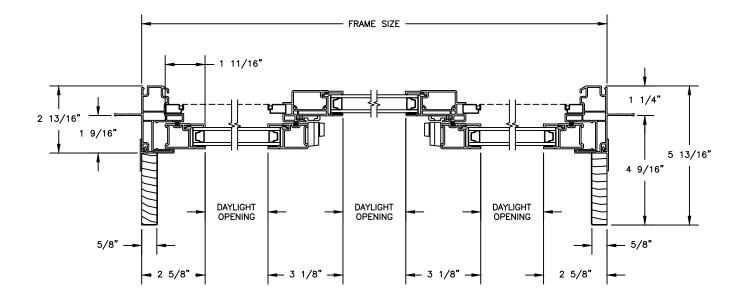
SECTION DETAILS: STANDARD FRAME SCALE: 3" = 1'-0"

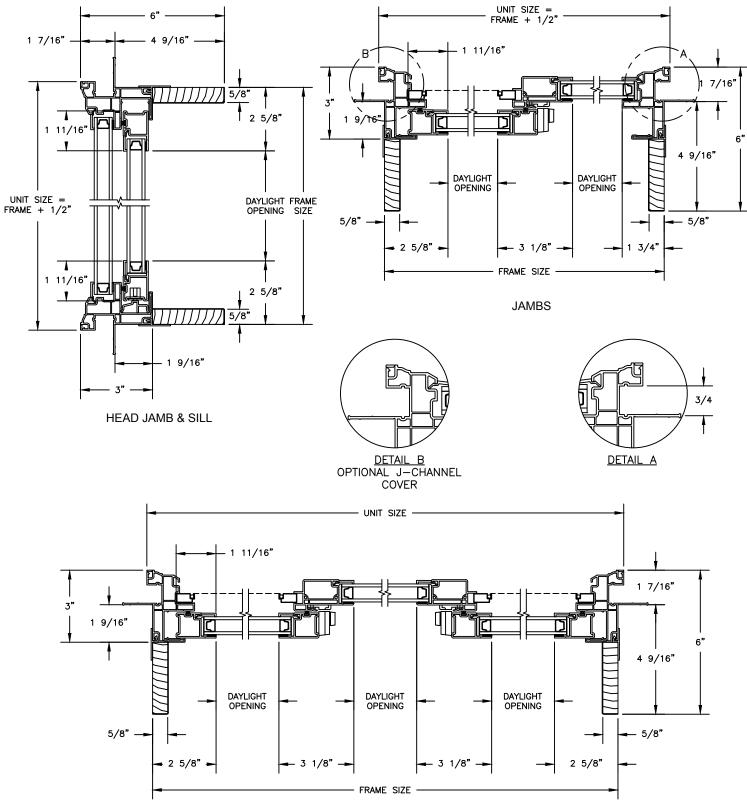


HEAD JAMB & SILL



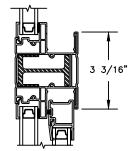
TRIPLE SIDE JAMBS

SECTION DETAILS: BRICKMOULD OPTION SCALE: 3" = 1'-0"

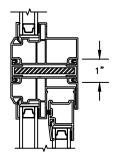


TRIPLE SIDE JAMBS

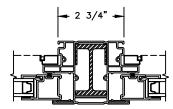
SECTION DETAILS: MULLIONS SCALE: 3" = 1'-0"



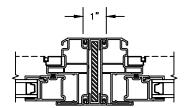
HORIZONTAL T-BAR FIXED/OPERATOR



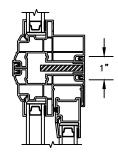
HORIZONTAL MULLION WITH 1/2" SPREAD MULL REINFORCEMENT RADIUS/OPERATOR



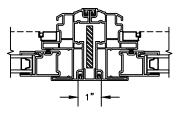
VERTICAL T-BAR OPERATOR/OPERATOR



VERTICAL MULLION WITH 1/2" SPREAD MULL REINFORCEMENT OPERATOR/OPERATOR

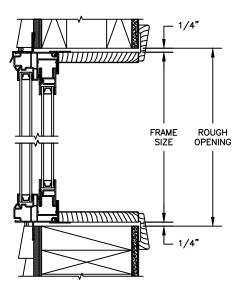


HORIZONTAL MULLION BRICKMOULD FRAME RADIUS/OPERATOR

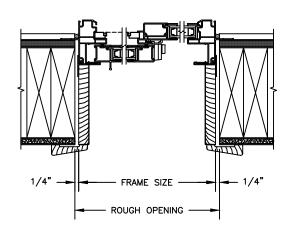


VERTICAL MULLION BRICKMOULD FRAME WITH ZERO MULL OPERATOR/OPERATOR

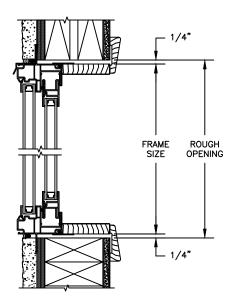
SECTION DETAILS : STANDARD FRAME CONSTRUCTION SCALE: 2" = 1'-0"



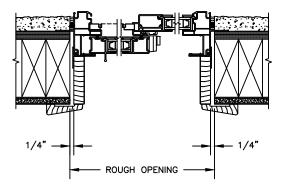
HEAD JAMB & SILL 2 X 6 FRAME WITH SIDING



JAMBS 2 X 6 FRAME WITH SIDING



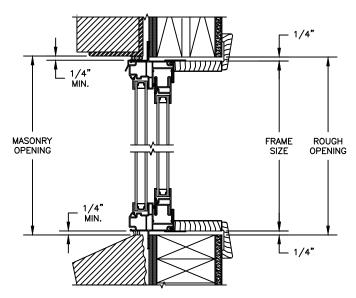
HEAD JAMB & SILL 2 X 4 FRAME WITH STUCCO



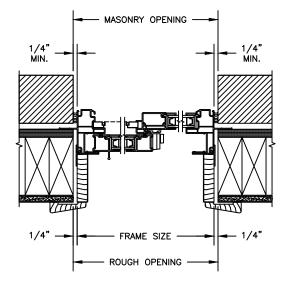
JAMBS 2 X 4 FRAME WITH STUCCO

NOTE : THE ABOVE WALL SECTIONS REPRESENT TYPICAL WALL CONDITIONS, THESE DETAILS ARE NOT INTENDED AS INSTALLATIONS INSTRUCTIONS. PLEASE REFER TO THE INSTALLATION INSTRUCTIONS PROVIDED WITH THE PURCHASED UNITS.

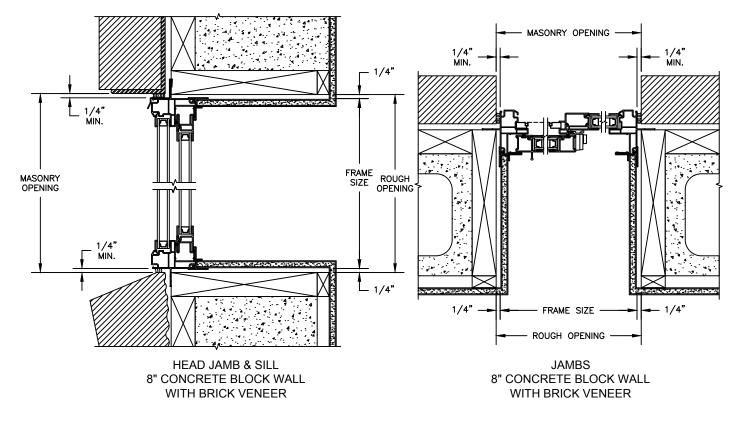
SECTION DETAILS : STANDARD FRAME CONSTRUCTION SCALE: 2" = 1'-0"



HEAD JAMB & SILL 2 X 4 FRAME WITH BRICK VENEER



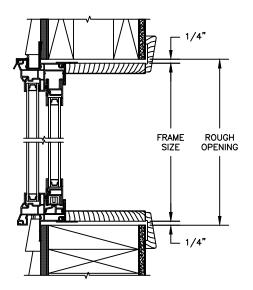
JAMBS 2 X 4 FRAME WITH BRICK VENEER

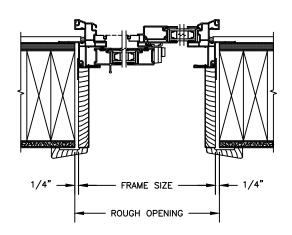


NOTE :

THE ABOVE WALL SECTIONS REPRESENT TYPICAL WALL CONDITIONS, THESE DETAILS ARE NOT INTENDED AS INSTALLATIONS INSTRUCTIONS. PLEASE REFER TO THE INSTALLATION INSTRUCTIONS PROVIDED WITH THE PURCHASED UNITS.

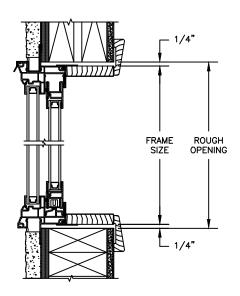
SECTION DETAILS : BRICKMOULD FRAME CONSTRUCTION SCALE: 2" = 1'-0"

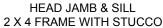


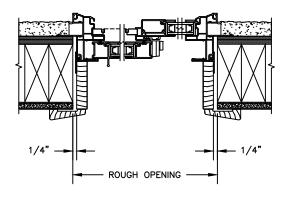


HEAD JAMB & SILL 2 X 6 FRAME WITH SIDING

JAMBS 2 X 6 FRAME WITH SIDING



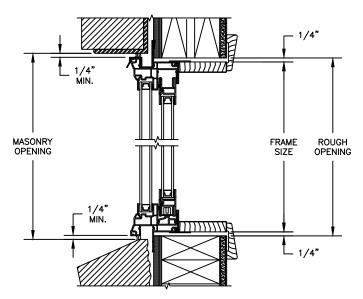




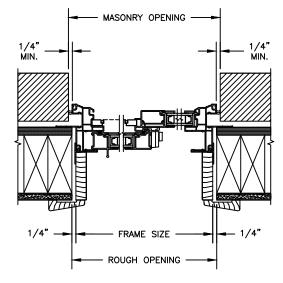
JAMBS 2 X 4 FRAME WITH STUCCO

NOTE : THE ABOVE WALL SECTIONS REPRESENT TYPICAL WALL CONDITIONS, THESE DETAILS ARE NOT INTENDED AS INSTALLATIONS INSTRUCTIONS. PLEASE REFER TO THE INSTALLATION INSTRUCTIONS PROVIDED WITH THE PURCHASED UNITS.

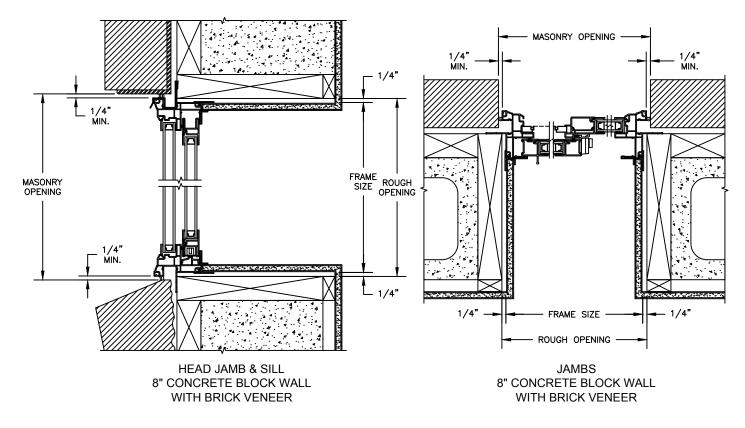
SECTION DETAILS : BRICKMOULD FRAME CONSTRUCTION SCALE: 2" = 1'-0"



HEAD JAMB & SILL 2 X 4 FRAME WITH BRICK VENEER



JAMBS 2 X 4 FRAME WITH BRICK VENEER



NOTE :

THE ABOVE WALL SECTIONS REPRESENT TYPICAL WALL CONDITIONS, THESE DETAILS ARE NOT INTENDED AS INSTALLATIONS INSTRUCTIONS. PLEASE REFER TO THE INSTALLATION INSTRUCTIONS PROVIDED WITH THE PURCHASED UNITS.