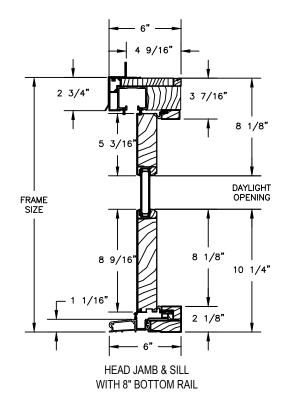
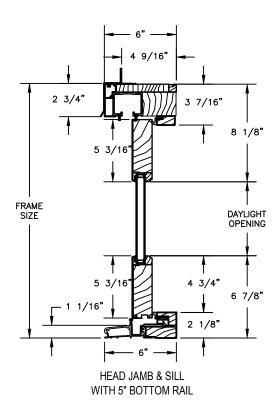
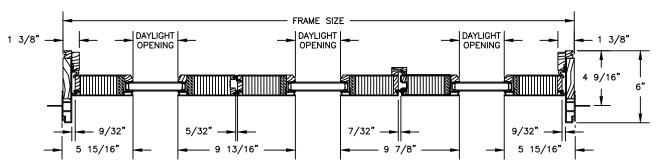
Windsor Series CLAD OUTSWING BI-FOLD DOOR

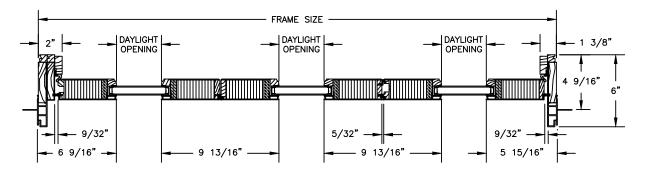
SECTION DETAILS: 4 9/16" JAMB







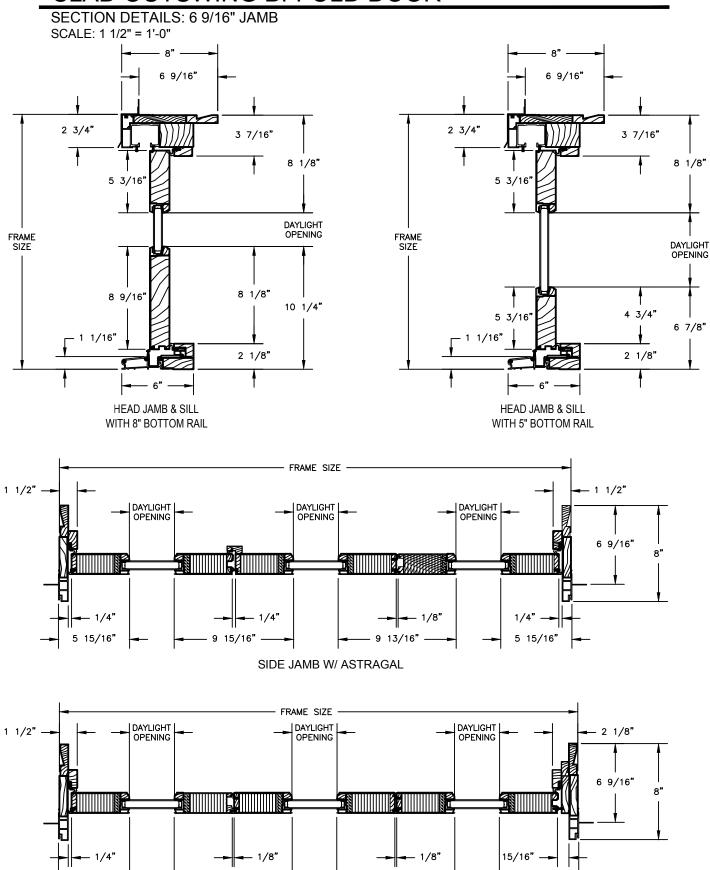
SIDE JAMB W/ ASTRAGAL



SIDE JAMB W/ JAMB STRIKE

Pinnacle Series

CLAD OUTSWING BI-FOLD DOOR



9 13/16"

6 5/8"

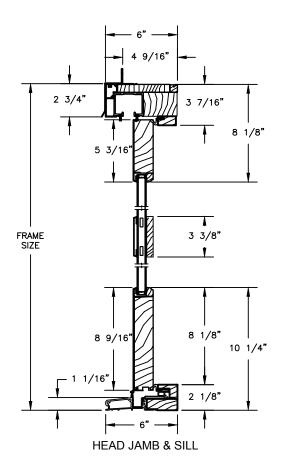
9 13/16"

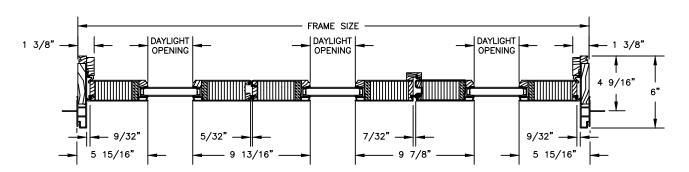
5 15/16"

Windsor Series

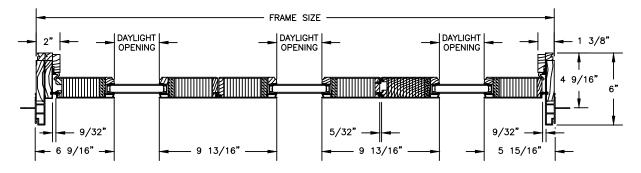
CLAD FRENCH BI-FOLD DOOR SIMULATED MIDRAIL

SECTION DETAILS: 4 9/16" JAMB

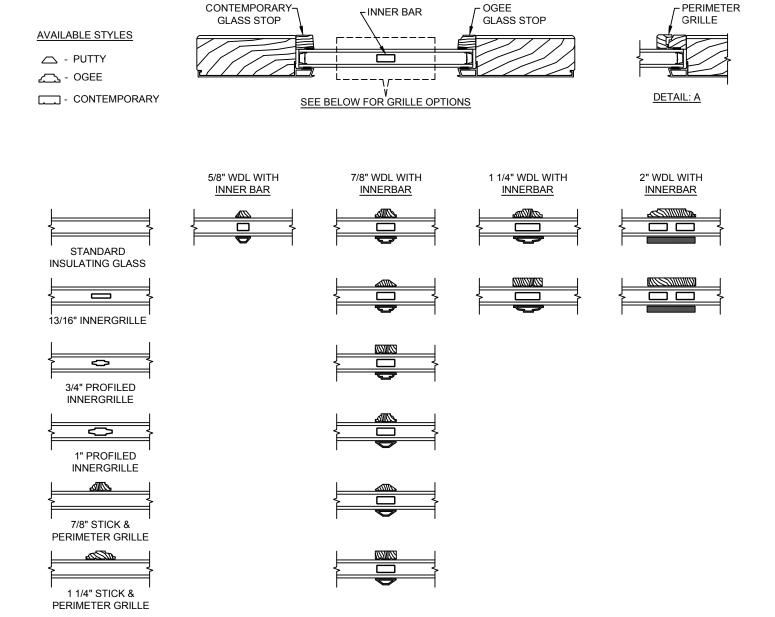




SIDE JAMB W/ ASTRAGAL



SECTION DETAILS : GLASS STOP & DIVIDED LITE OPTIONS SCALE: 3" = 1'-0"

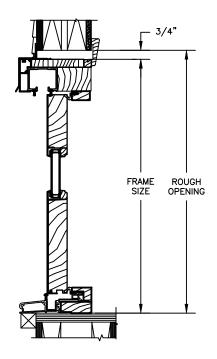


NOTE

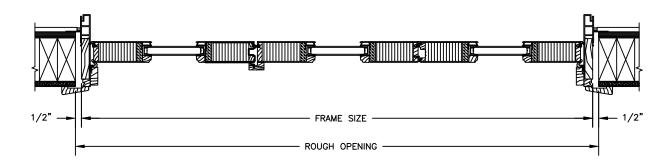
^{*} ALL WDL OPTIONS CAN BE ORDERED WITH OR WITHOUT INNER BAR

^{*} PERIMETER GRILLES ONLY AVAILABLE IN THE 7/8" AND 1 1/4" OGEE STYLE GLASS STOP (SEE DETAIL: A) 7/11/19

SECTION DETAILS: CONSTRUCTION

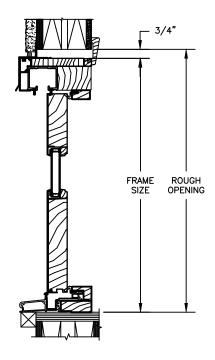


HEAD JAMB & SILL 2 X 6 FRAME WITH SIDING

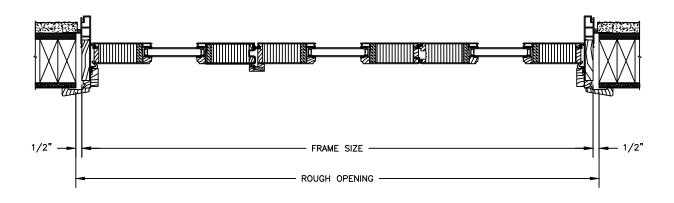


JAMBS 2 X 6 FRAME WITH SIDING

SECTION DETAILS: CONSTRUCTION



HEAD JAMB & SILL 2 X 4 FRAME WITH STUCCO

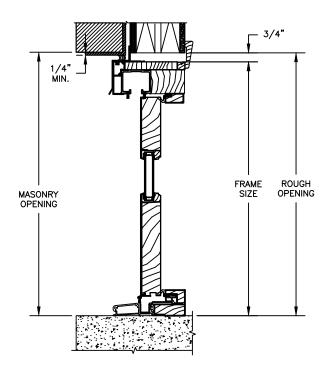


JAMBS 2 X 4 FRAME WITH STUCCO

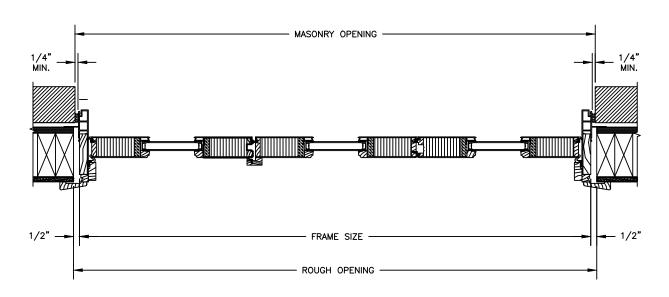
Pinnacle Series

CLAD OUTSWING BI-FOLD DOOR

SECTION DETAILS : CONSTRUCTION

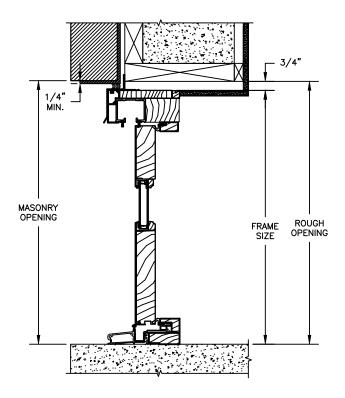


HEAD JAMB & SILL 2 X 6 FRAME WITH BRICK VENEER

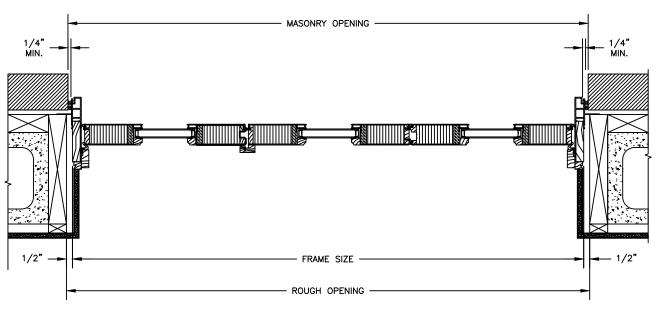


JAMBS
2 X 6 FRAME WITH BRICK VENEER

SECTION DETAILS : CONSTRUCTION



HEAD JAMB & SILL 8" CONCRETE BLOCK WALL WITH BRICK VENEER



JAMBS 8" CONCRETE BLOCK WALL WITH BRICK VENEER