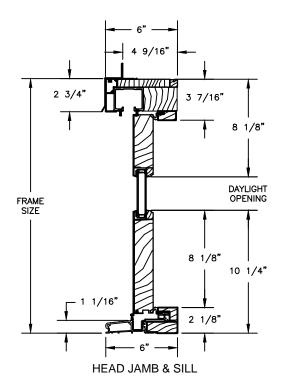
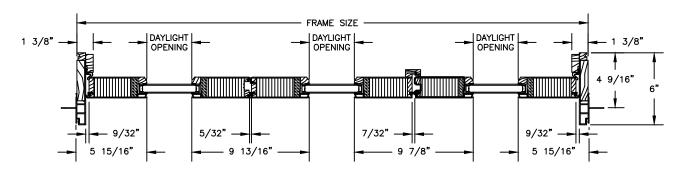
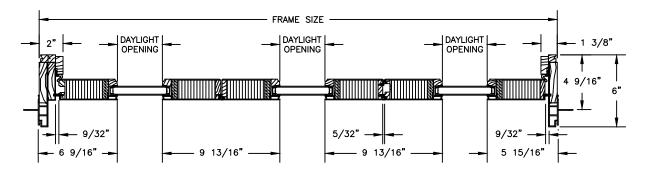
## Windsor Series CLAD OUTSWING BI-FOLD DOOR

SECTION DETAILS: 4 9/16" JAMB



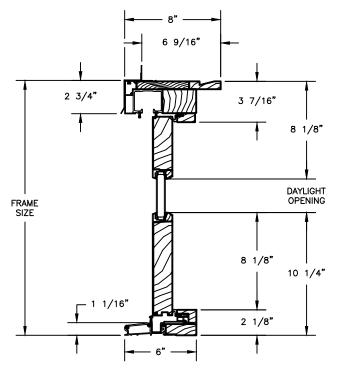


SIDE JAMB W/ ASTRAGAL

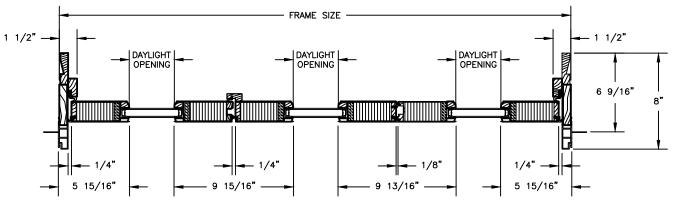


SIDE JAMB W/ JAMB STRIKE

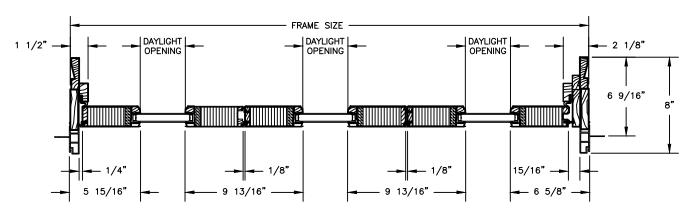
SECTION DETAILS: 6 9/16" JAMB



**HEAD JAMB & SILL** 



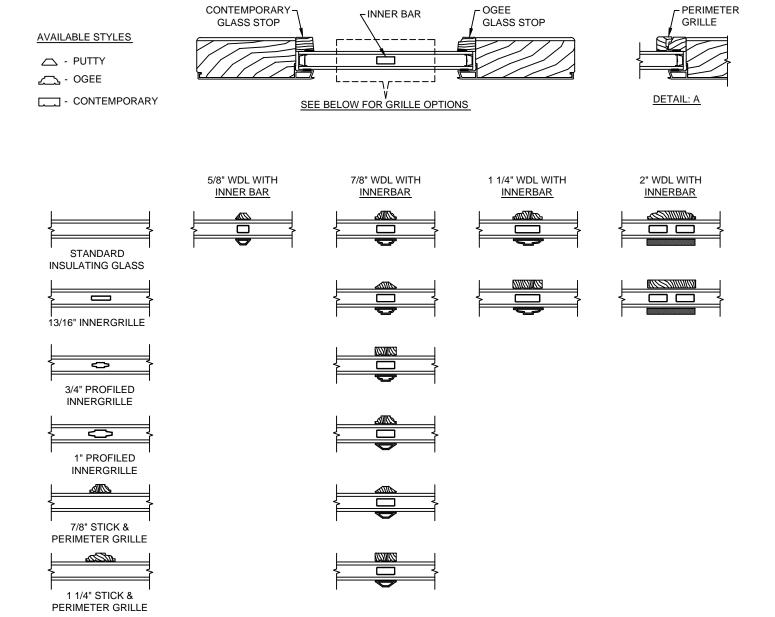
SIDE JAMB W/ ASTRAGAL



SIDE JAMB W/ JAMB STRIKE

SECTION DETAILS : GLASS STOP & DIVIDED LITE OPTIONS

SCALE: 3" = 1'-0"

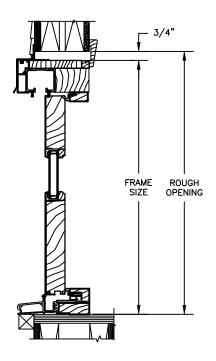


#### NOTE

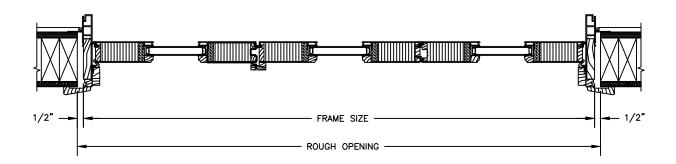
<sup>\*</sup> ALL WDL OPTIONS CAN BE ORDERED WITH OR WITHOUT INNER BAR

<sup>\*</sup> PERIMETER GRILLES ONLY AVAILABLE IN THE 7/8" AND 1 1/4" OGEE STYLE GLASS STOP (SEE DETAIL: A) 2/26/16

SECTION DETAILS : CONSTRUCTION

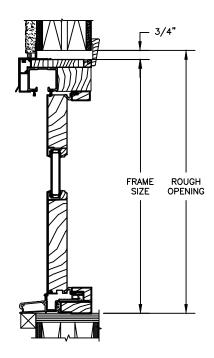


HEAD JAMB & SILL 2 X 6 FRAME WITH SIDING

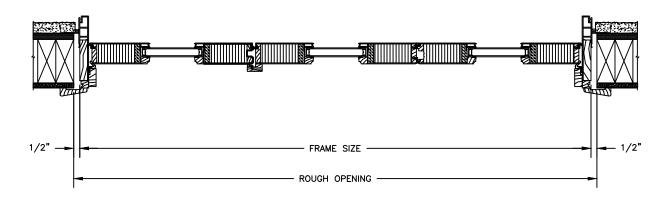


JAMBS 2 X 6 FRAME WITH SIDING

SECTION DETAILS : CONSTRUCTION

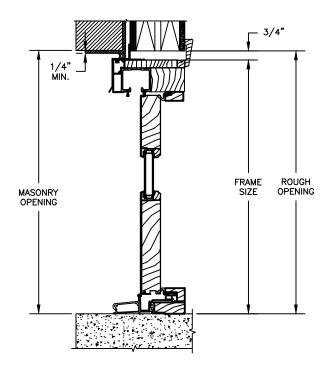


HEAD JAMB & SILL 2 X 4 FRAME WITH STUCCO

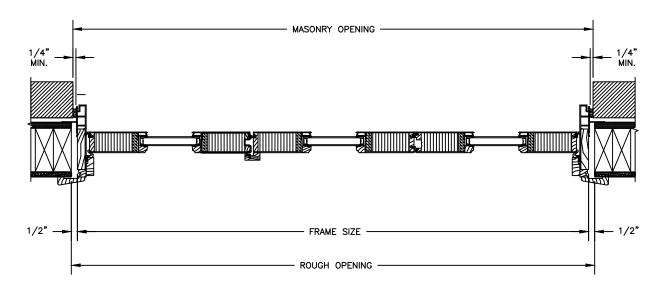


JAMBS 2 X 4 FRAME WITH STUCCO

SECTION DETAILS : CONSTRUCTION



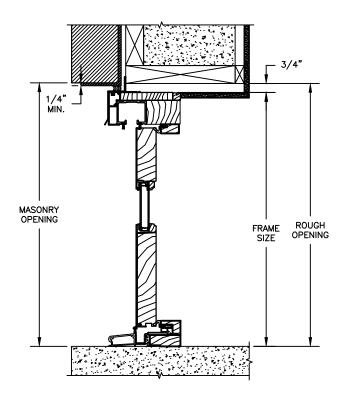
HEAD JAMB & SILL 2 X 6 FRAME WITH BRICK VENEER



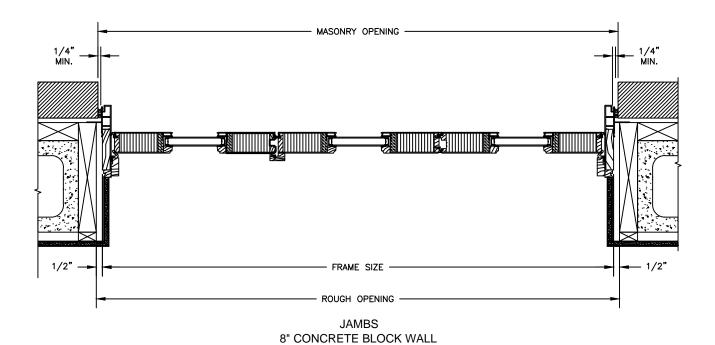
JAMBS
2 X 6 FRAME WITH BRICK VENEER

SECTION DETAILS: CONSTRUCTION

SCALE: 1 1/2" = 1'-0"



HEAD JAMB & SILL 8" CONCRETE BLOCK WALL WITH BRICK VENEER



WITH BRICK VENEER