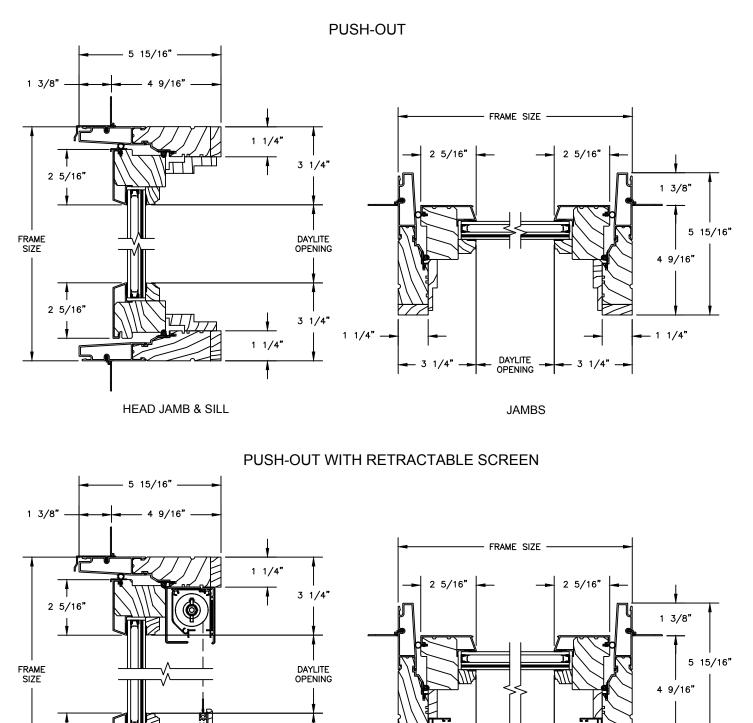
SECTION DETAILS : OPERATING SCALE: 3" = 1'-0"



3 1/4"

1 1/4"

HEAD JAMB & SILL

1 1/4" -

- 1 1/4"

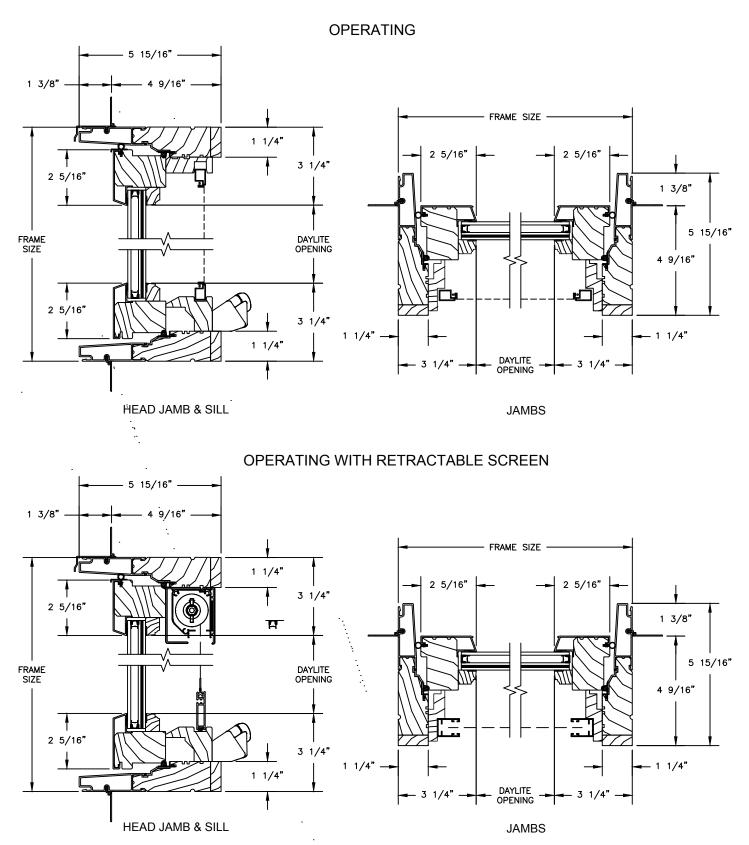
DAYLITE OPENING

JAMBS

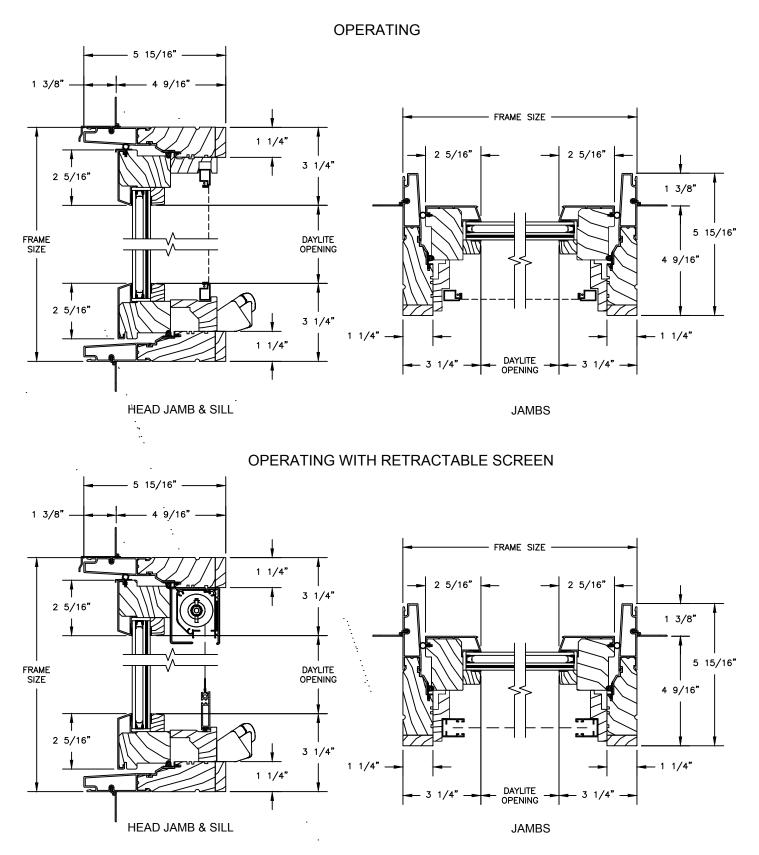
3 1/4"

2 5/16"

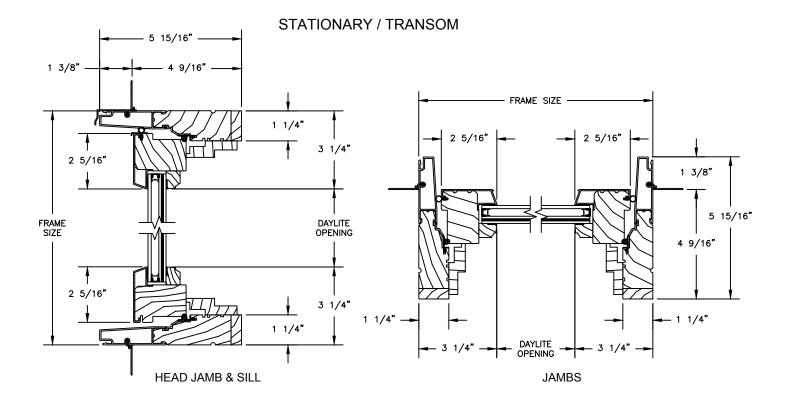
SECTION DETAILS : OPERATING SCALE: 3" = 1'-0"



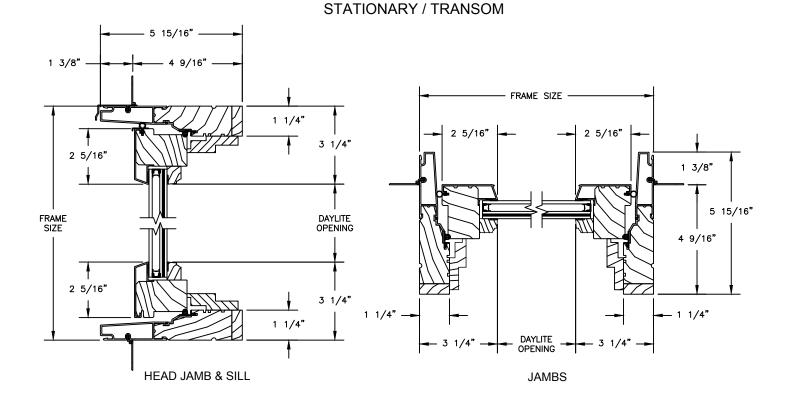
SECTION DETAILS : OPERATING WITH CONTEMPORARY STOPS SCALE: 3" = 1'-0"



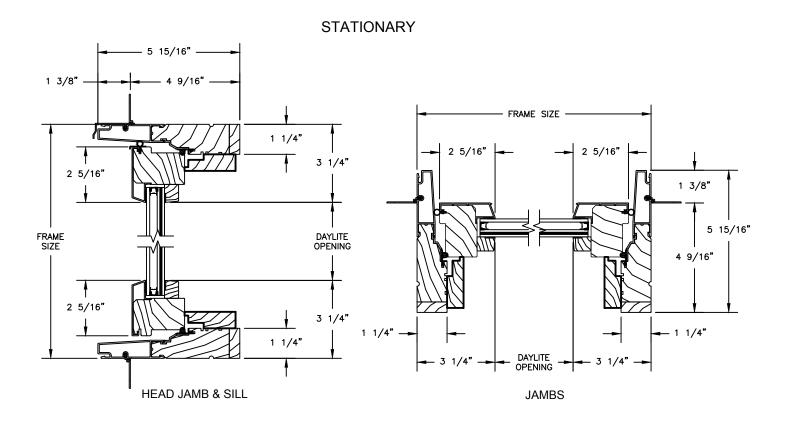
SECTION DETAILS : STATIONARY / TRANSOM SCALE: 3" = 1'-0"



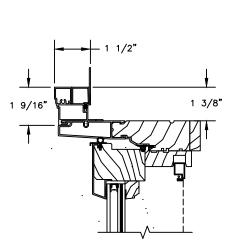
SECTION DETAILS : STATIONARY & PICTURE/TRANSOM SCALE: 3" = 1'-0"



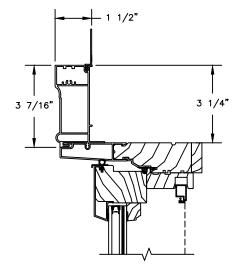
SECTION DETAILS : STATIONARY / TRANSOM WITH CONTEMPORARY STOPS SCALE: 3" = 1'-0"



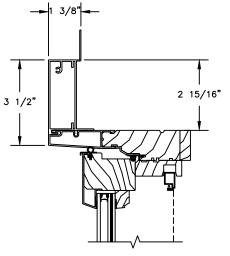
SECTION DETAILS : CASING OPTIONS SCALE: 3" = 1'-0"



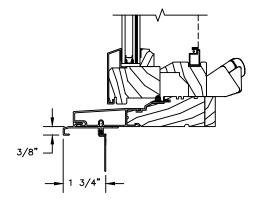
HEAD JAMB WITH CLAD BRICKMOULD CASING

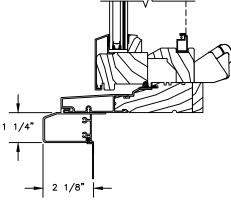


HEAD JAMB WITH CLAD WILLIAMSBURG CASING



HEAD JAMB WITH 3 1/2"CLAD FLAT CASING





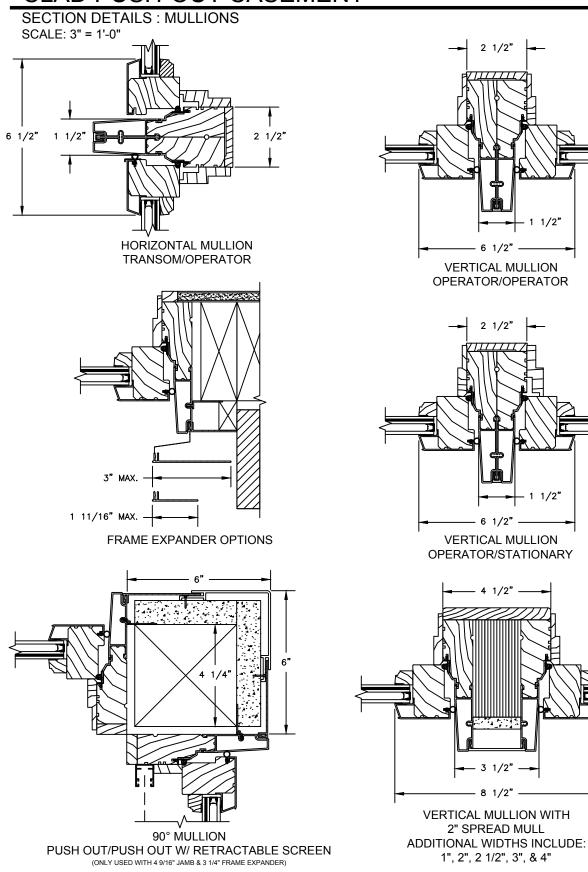
SILL WITH

2 1/4" CLAD SUBSILL

SILL WITH 3/8" CLAD SUBSILL

SILL WITH 1 1/4" CLAD SUBSILL

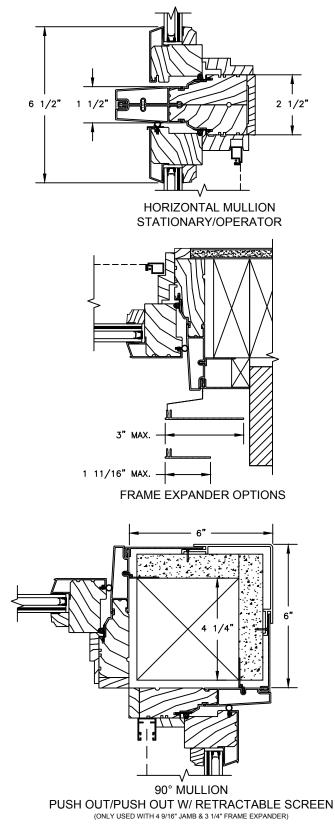
CLAD BRICKMOULD CASING WITH OPTIONAL J-CHANNEL COVER

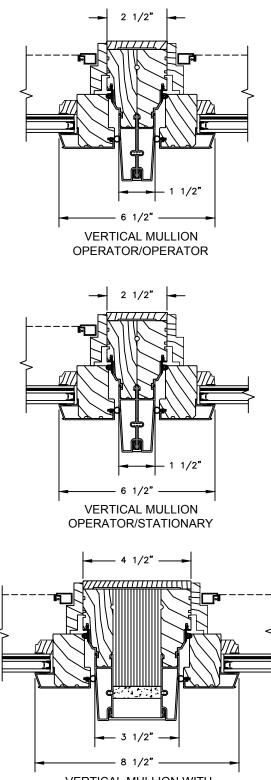


- 1 1/2"

- 1 1/2"

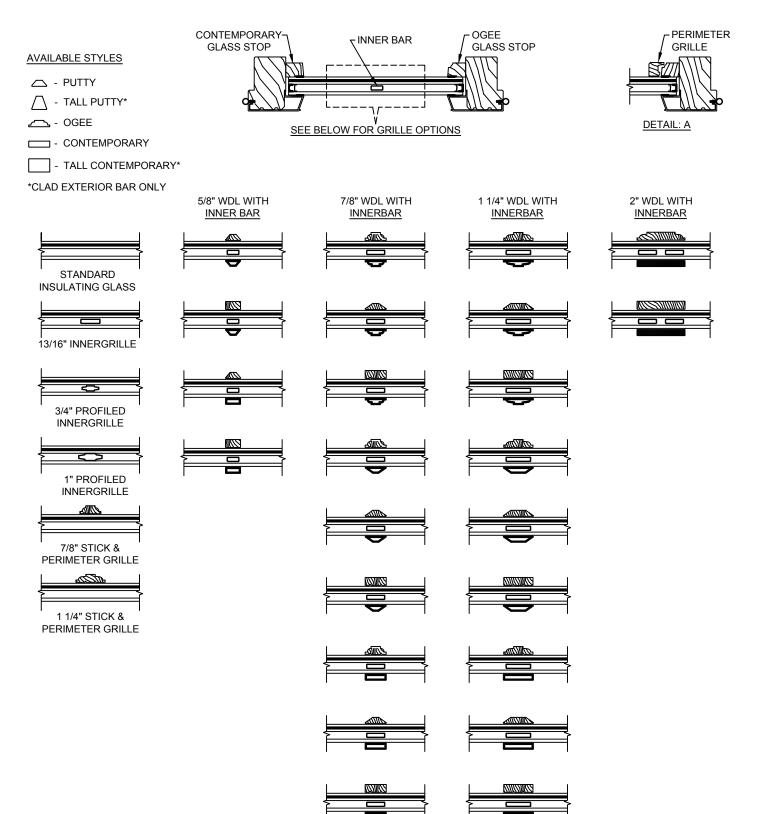
SECTION DETAILS : MULLIONS SCALE: 3" = 1'-0"





VERTICAL MULLION WITH 2" SPREAD MULL ADDITIONAL WIDTHS INCLUDE: 1", 2", 2 1/2", 3", & 4"

SECTION DETAILS : GLASS STOP & DIVIDED LITE OPTIONS SCALE: 3" = 1'-0"

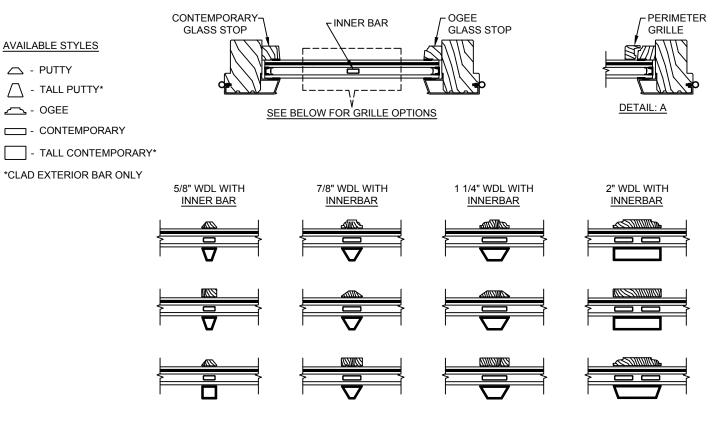


NOTE

* ALL WDL OPTIONS CAN BE ORDERED WITH OR WITHOUT INNER BAR

* PERIMETER GRILLES ONLY AVAILABLE IN THE 7/8" AND 1 1/4" OGEE STYLE GLASS STOP (SEE DETAIL: A)

SECTION DETAILS : GLASS STOP & DIVIDED LITE OPTIONS SCALE: 3" = 1'-0"





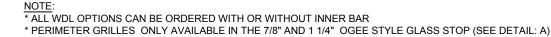




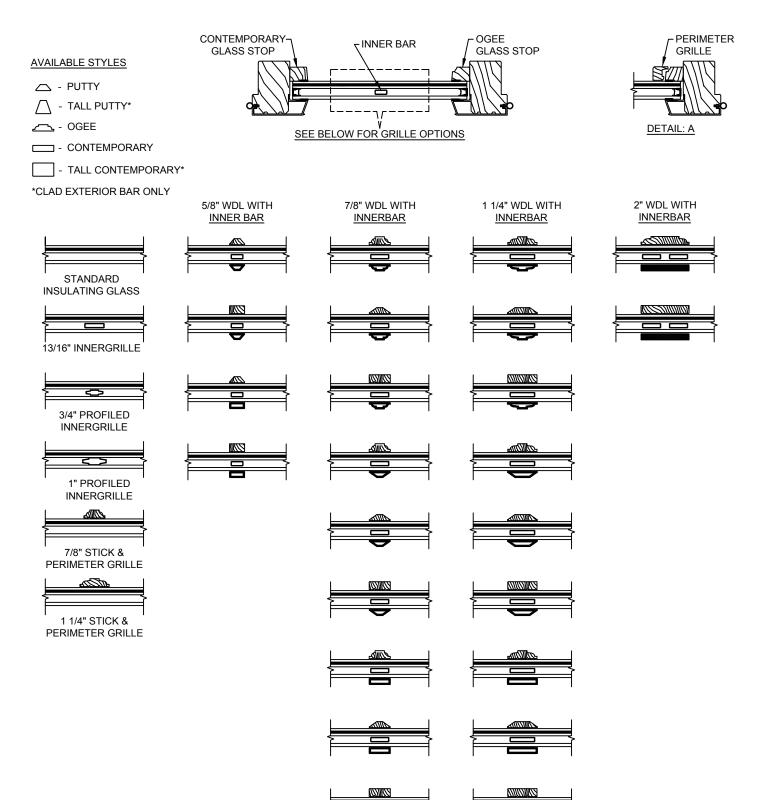








SECTION DETAILS : GLASS STOP & DIVIDED LITE OPTIONS SCALE: 3" = 1'-0"

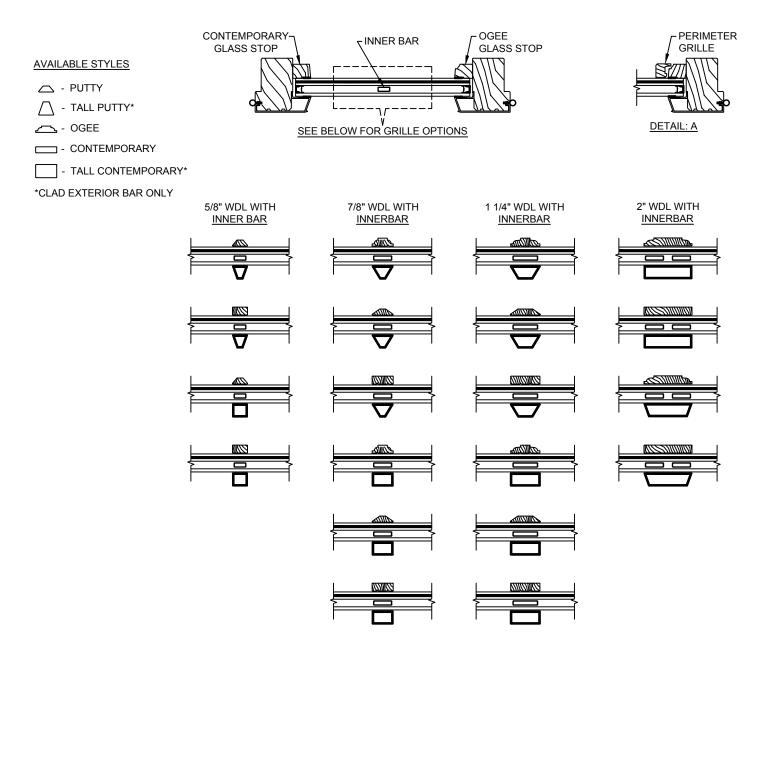


NOTE: * ALL WDL OPTIONS CAN BE ORDERED WITH OR WITHOUT INNER BAR

* PERIMETER GRILLES ONLY AVAILABLE IN THE 7/8" AND 1 1/4" OGEE STYLE GLASS STOP (SEE DETAIL: A)



SECTION DETAILS : GLASS STOP & DIVIDED LITE OPTIONS SCALE: 3" = 1'-0"

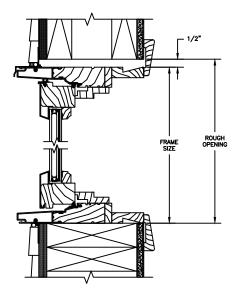


NOTE: * ALL WDL OPTIONS CAN BE ORDERED WITH OR WITHOUT INNER BAR

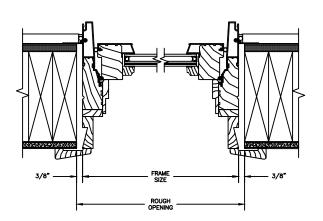
* PERIMETER GRILLES ONLY AVAILABLE IN THE 7/8" AND 1 1/4" OGEE STYLE GLASS STOP (SEE DETAIL: A)

Pinnacle Select Series CLAD PUSH-OUT CASEMENT SECTION DETAILS : CONSTRUCTION

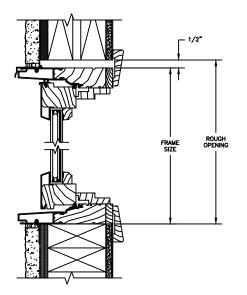
SCALE: 2" = 1'-0"

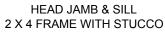


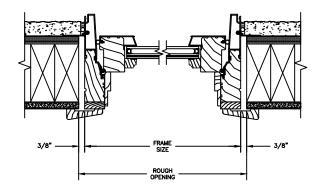
HEAD JAMB & SILL 2 X 6 FRAME WITH SIDING



JAMBS 2 X 6 FRAME WITH SIDING



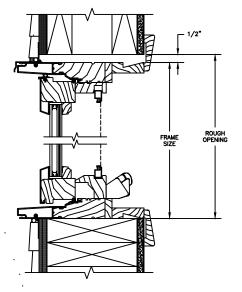




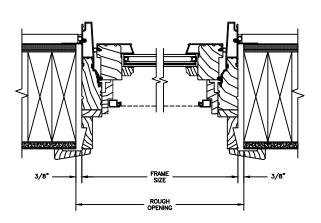
JAMBS 2 X 4 FRAME WITH STUCCO

NOTE THE ABOVE WALL SECTIONS REPRESENT TYPICAL WALL CONDITIONS, THESE DETAILS ARE NOT INTENDED AS INSTALLATIONS INSTRUCTIONS. PLEASE REFER TO THE INSTALLATION INSTRUCTIONS PROVIDED WITH THE PURCHASED UNITS.

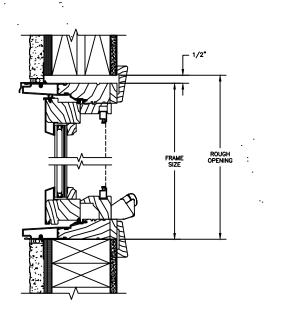
SECTION DETAILS : CONSTRUCTION SCALE: 2" = 1'-0"



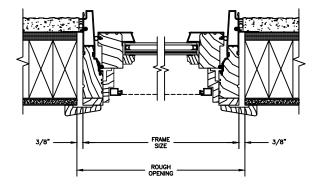
HEAD JAMB & SILL 2 X 6 FRAME WITH SIDING



JAMBS 2 X 6 FRAME WITH SIDING



HEAD JAMB & SILL 2 X 4 FRAME WITH STUCCO



JAMBS 2 X 4 FRAME WITH STUCCO

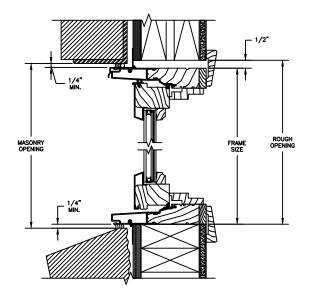
NOTE : THE ABOVE WALL SECTIONS REPRESENT TYPICAL WALL CONDITIONS, THESE DETAILS ARE NOT INTENDED AS INSTALLATIONS INSTRUCTIONS. PLEASE REFER TO THE INSTALLATION INSTRUCTIONS PROVIDED WITH THE PURCHASED UNITS.

:

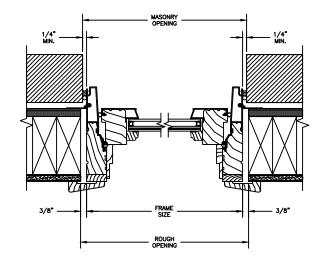
:

Pinnacle Select Series CLAD PUSH-OUT CASEMENT SECTION DETAILS : CONSTRUCTION

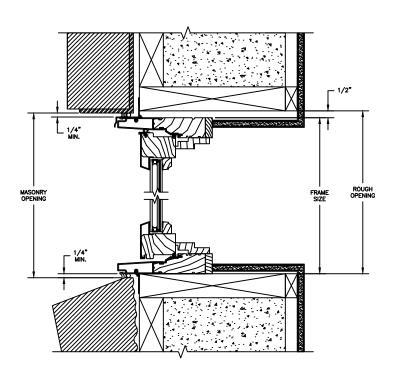
SCALE: 2" = 1'-0"



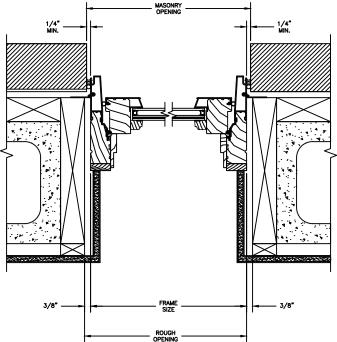
HEAD JAMB & SILL 2 X 4 FRAME WITH BRICK VENEER



JAMBS 2 X 4 FRAME WITH BRICK VENEER

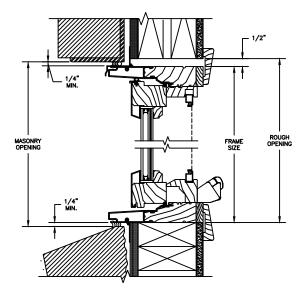


HEAD JAMB & SILL 8" CONCRETE BLOCK WALL WITH BRICK VENEER



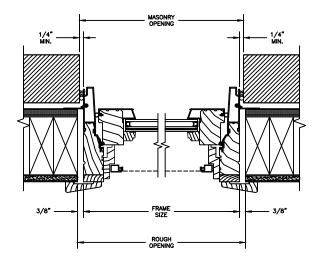
JAMBS **8" CONCRETE BLOCK WALL** WITH BRICK VENEER

SECTION DETAILS : CONSTRUCTION SCALE: 2" = 1'-0"

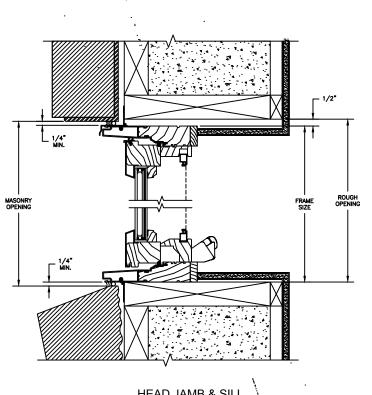


HEAD JAMB & SILL .2 X 4 FRAME WITH BRICK VENEER

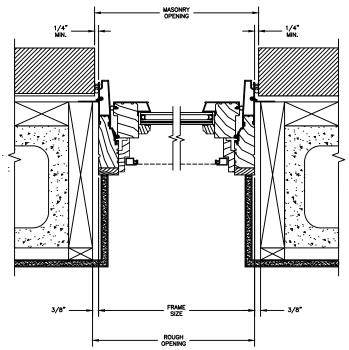
÷



JAMBS 2 X 4 FRAME WITH BRICK VENEER



HEAD JAMB & SILL 8" CONCRETE BLOCK WALL WITH BRICK VENEER



JAMBS 8" CONCRETE BLOCK WALL WITH BRICK VENEER