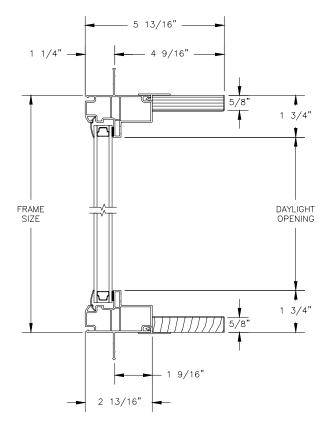
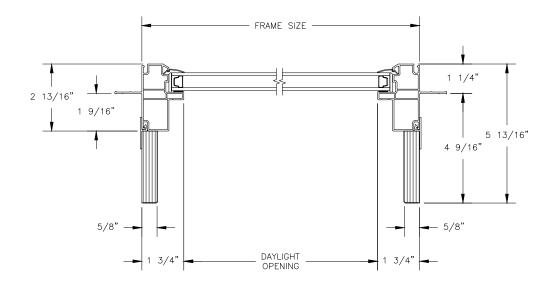
SECTION DETAILS: STANDARD FRAME

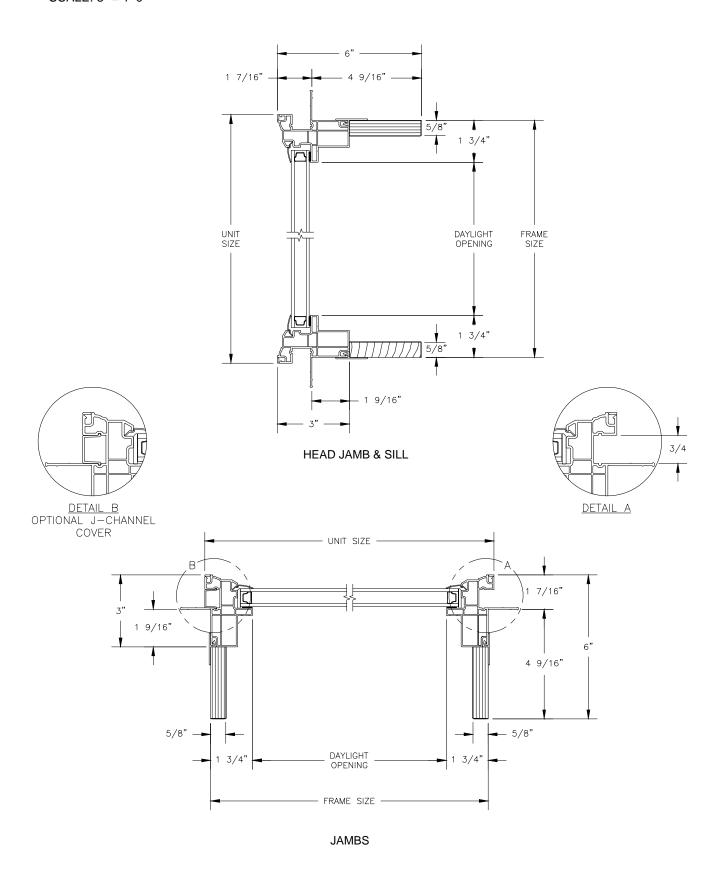
SCALE: 3" = 1'-0"



**HEAD JAMB & SILL** 

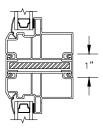


SECTION DETAILS: BRICKMOULD OPTION SCALE: 3" = 1'-0"

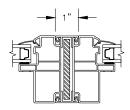


SECTION DETAILS: MULLIONS

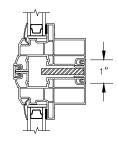
SCALE: 3" = 1'-0"



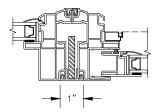
HORIZONTAL MULLION WITH 1/2" SPREAD MULL REINFORCEMENT RADIUS/FIXED



VERTICAL MULLION WITH
1/2" SPREAD MULL REINFORCEMENT
FIXED/FIXED



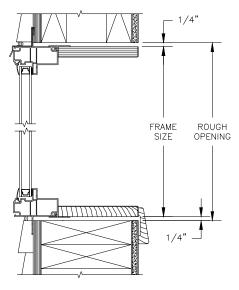
HORIZONTAL MULLION BRICKMOULD FRAME FIXED/OPERATOR



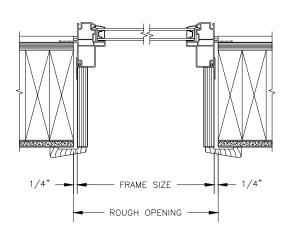
VERTICAL MULLION BRICKMOULD FRAME WITH ZERO MULL FIXED/OPERATOR

SECTION DETAILS: STANDARD FRAME CONSTRUCTION

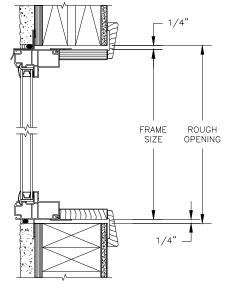
SCALE: 2" = 1'-0"



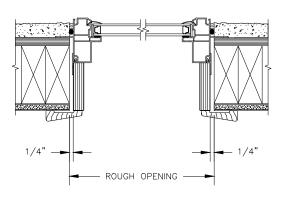
**HEAD JAMB & SILL** 2 X 6 FRAME WITH SIDING



**JAMBS** 2 X 6 FRAME WITH SIDING



**HEAD JAMB & SILL** 2 X 4 FRAME WITH STUCCO

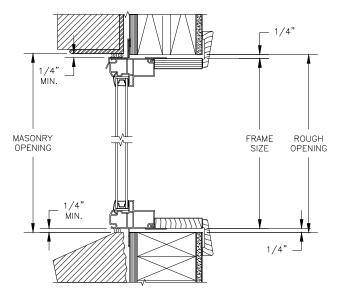


**JAMBS** 2 X 4 FRAME WITH STUCCO

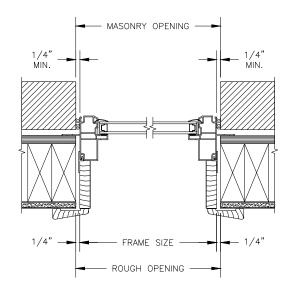
THE ABOVE WALL SECTIONS REPRESENT TYPICAL WALL CONDITIONS, THESE DETAILS ARE NOT INTENDED AS INSTALLATIONS INSTRUCTIONS. PLEASE REFER TO THE INSTALLATION INSTRUCTIONS PROVIDED WITH THE PURCHASED UNITS.

SECTION DETAILS: STANDARD FRAME CONSTRUCTION

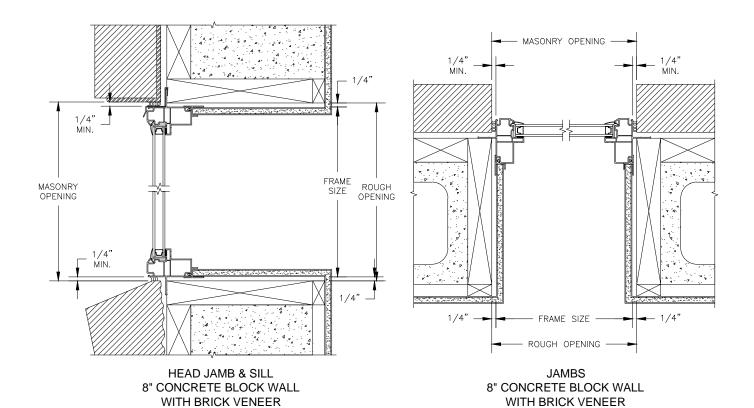
SCALE: 2" = 1'-0"



HEAD JAMB & SILL 2 X 4 FRAME WITH BRICK VENEER



JAMBS
2 X 4 FRAME WITH BRICK VENEER

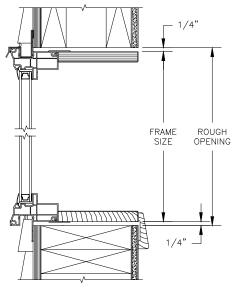


NOTE

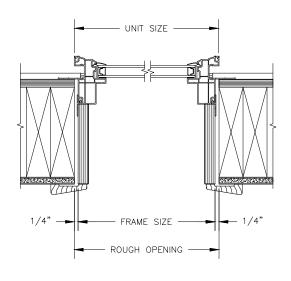
THE ABOVE WALL SECTIONS REPRESENT TYPICAL WALL CONDITIONS, THESE DETAILS ARE NOT INTENDED AS INSTALLATIONS INSTRUCTIONS. PLEASE REFER TO THE INSTALLATION INSTRUCTIONS PROVIDED WITH THE PURCHASED UNITS.

SECTION DETAILS: BRICKMOULD FRAME CONSTRUCTION

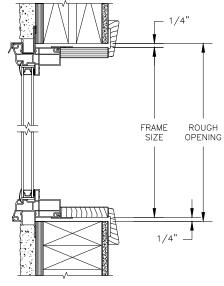
SCALE: 2" = 1'-0"



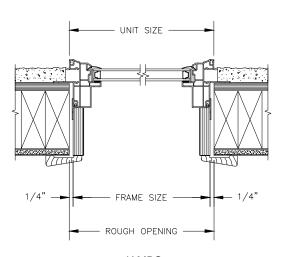
HEAD JAMB & SILL 2 X 6 FRAME WITH SIDING



JAMBS 2 X 6 FRAME WITH SIDING



HEAD JAMB & SILL 2 X 4 FRAME WITH STUCCO



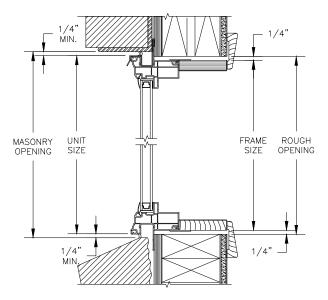
JAMBS 2 X 4 FRAME WITH STUCCO

### NOTE

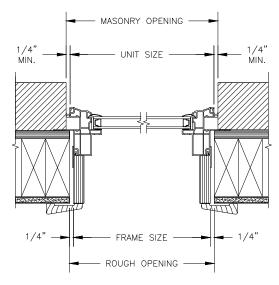
THE ABOVE WALL SECTIONS REPRESENT TYPICAL WALL CONDITIONS, THESE DETAILS ARE NOT INTENDED AS INSTALLATIONS INSTRUCTIONS. PLEASE REFER TO THE INSTALLATION INSTRUCTIONS PROVIDED WITH THE PURCHASED UNITS.

SECTION DETAILS: BRICKMOULD FRAME CONSTRUCTION

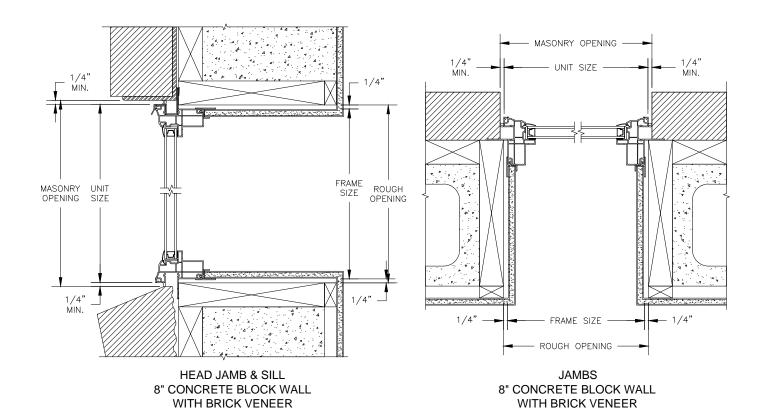
SCALE: 2" = 1'-0"



HEAD JAMB & SILL 2 X 4 FRAME WITH BRICK VENEER



JAMBS
2 X 4 FRAME WITH BRICK VENEER



NOTE:

THE ABOVE WALL SECTIONS REPRESENT TYPICAL WALL CONDITIONS, THESE DETAILS ARE NOT INTENDED AS INSTALLATIONS INSTRUCTIONS. PLEASE REFER TO THE INSTALLATION INSTRUCTIONS PROVIDED WITH THE PURCHASED UNITS.