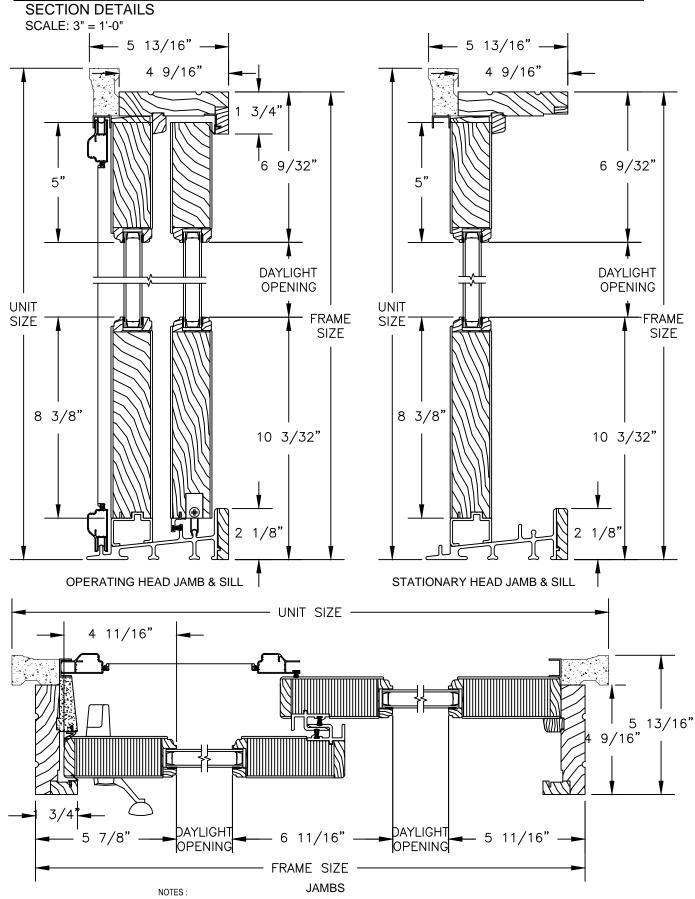
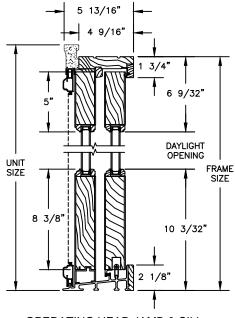
PRIMED PATIO DOOR - FRENCH SLIDER

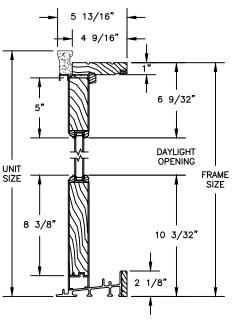


PRIMED PATIO DOOR - FRENCH SLIDER

SECTION DETAILS

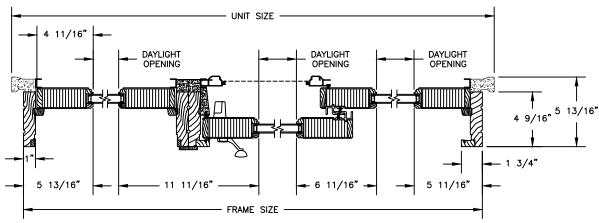
SCALE: 1 1/2" = 1'-0"



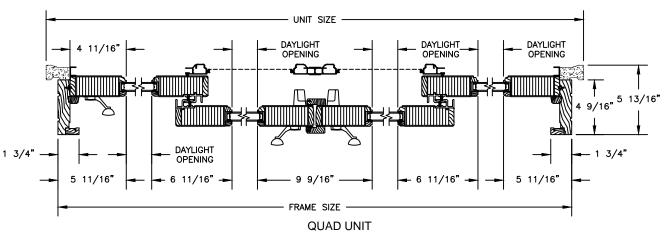


OPERATING HEAD JAMB & SILL

STATIONARY HEAD JAMB & SILL



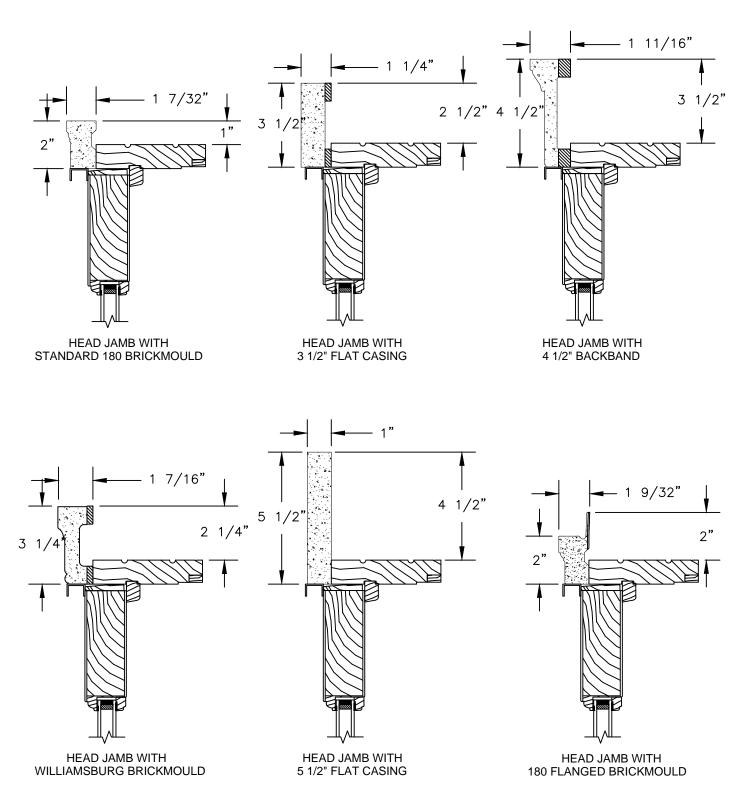
OPERATING UNIT WITH STATIONARY UNIT



PRIMED PATIO DOOR - FRENCH SLIDER

SECTION DETAILS : CASING OPTIONS

SCALE: 3" = 1'-0"



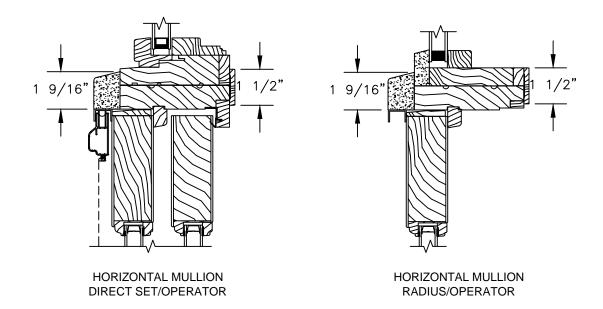
NOTES:

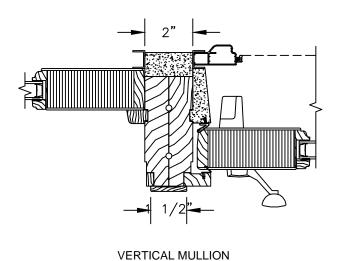
THE ABOVE WALL SECTIONS REPRESENT TYPICAL WALL CONDITIONS, THESE DETAILS ARE NOT INTENDED AS INSTALLATIONS INSTRUCTIONS. PLEASE REFER TO THE INSTALLATION INSTRUCTIONS PROVIDED WITH THE PURCHASED UNITS.

PRIMED PATIO DOOR - FRENCH SLIDER

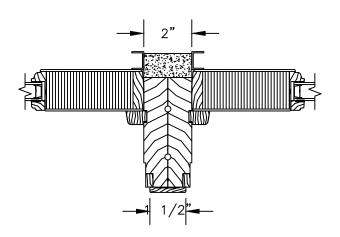
SECTION DETAILS: MULLIONS

SCALE: 3" = 1'-0"





STATIONARY/OPERATOR

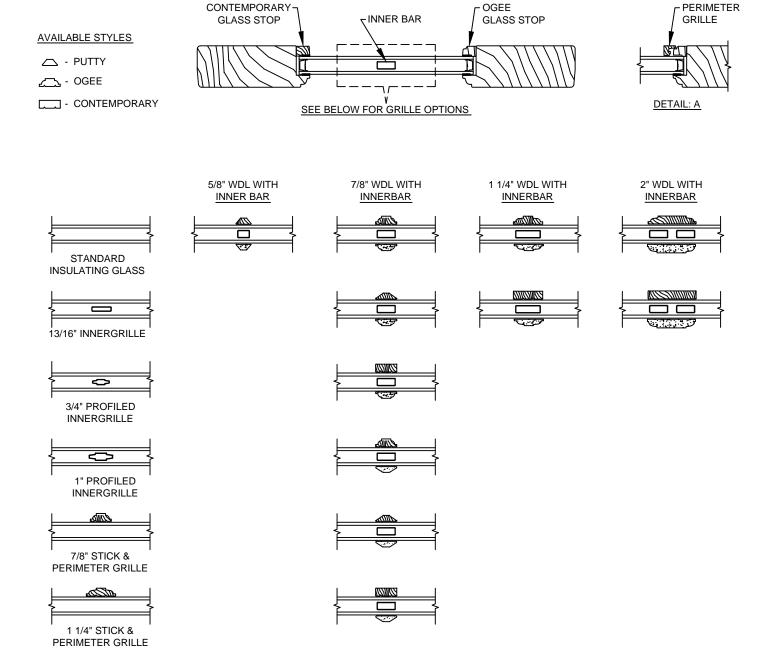


VERTICAL MULLION STATIONARY/STATIONARY

NOTES:

Pinnacle Series PRIMED PATIO DOOR - FRENCH SLIDER

SECTION DETAILS : GLASS STOP & DIVIDED LITE OPTIONS SCALE: 3" = 1'-0"



NOTE

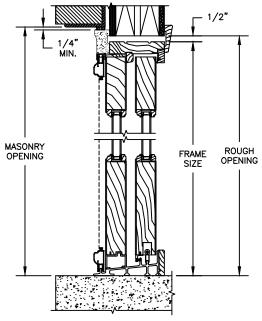
^{*} ALL WDL OPTIONS CAN BE ORDERED WITH OR WITHOUT INNER BAR

^{*} PERIMETER GRILLES ONLY AVAILABLE IN THE 7/8" AND 1 1/4" OGEE STYLE GLASS STOP (SEE DETAIL: A)

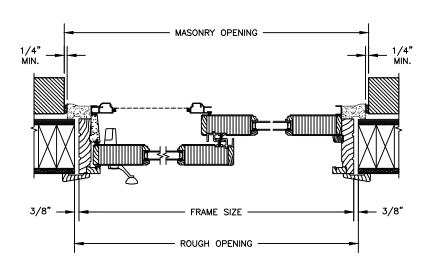
PRIMED PATIO DOOR - FRENCH SLIDER

SECTION DETAILS: CONSTRUCTION

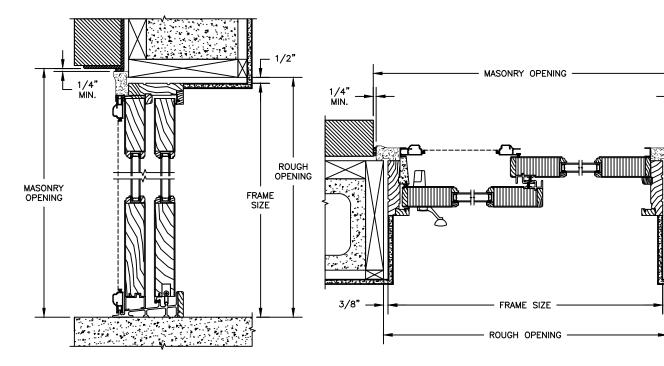
SCALE: 1 1/2" = 1'-0"



HEAD JAMB & SILL 2 X 4 FRAME WITH BRICK VENEER



JAMBS 2 X 4 FRAME WITH BRICK VENEER



HEAD JAMB & SILL 8" CONCRETE BLOCK WALL WITH BRICK VENEER JAMBS 8" CONCRETE BLOCK WALL WITH BRICK VENEER 3/8"

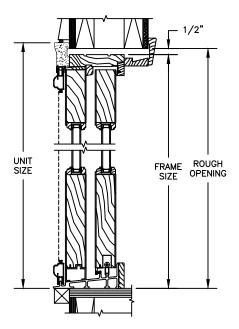
NOTES:

THE ABOVE WALL SECTIONS REPRESENT TYPICAL WALL CONDITIONS, THESE DETAILS ARE NOT INTENDED AS INSTALLATIONS INSTRUCTIONS. PLEASE REFER TO THE INSTALLATION INSTRUCTIONS PROVIDED WITH THE PURCHASED UNITS.

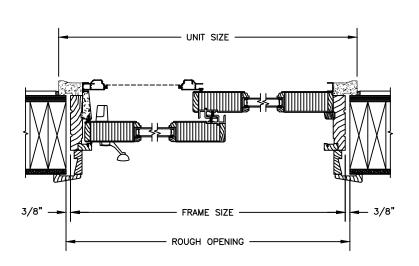
Pinnacle Series PRIMED PATIO DOOR - FRENCH SLIDER

SECTION DETAILS: CONSTRUCTION

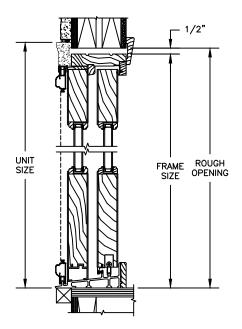
SCALE: 1 1/2" = 1'-0"



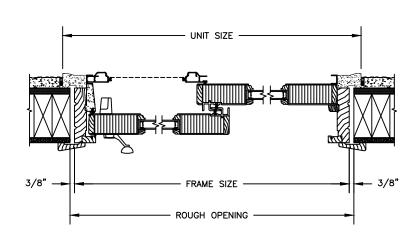
HEAD JAMB & SILL 2 X 6 FRAME WITH SIDING



JAMBS 2 X 6 FRAME WITH SIDING



HEAD JAMB & SILL 2 X 4 FRAME WITH STUCCO



JAMBS 2 X 4 FRAME WITH STUCCO

NOTES

THE ABOVE WALL SECTIONS REPRESENT TYPICAL WALL CONDITIONS, THESE DETAILS ARE NOT INTENDED AS INSTALLATIONS INSTRUCTIONS. PLEASE REFER TO THE INSTALLATION INSTRUCTIONS PROVIDED WITH THE PURCHASED UNITS.