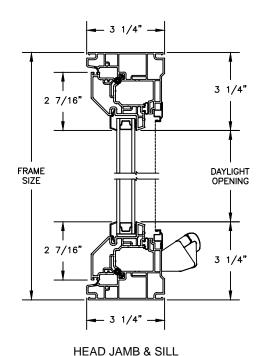
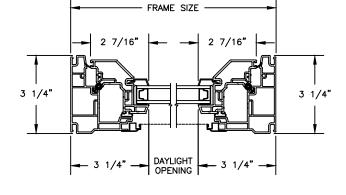
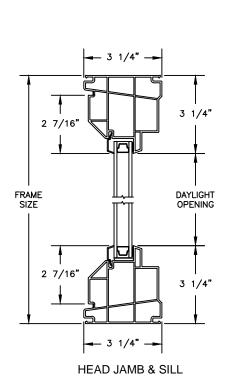
SECTION DETAILS: OPERATING / PICTURE SCALE: 3" = 1'-0"

OPERATING

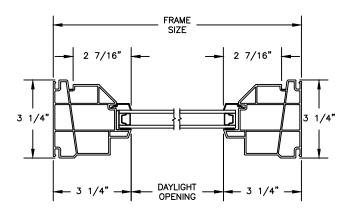




JAMBS

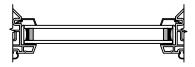


PICTURE

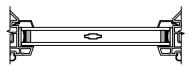


JAMBS

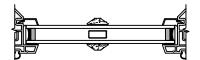
SECTION DETAILS : DIVIDED LITE OPTIONS SCALE: 3" = 1'-0"



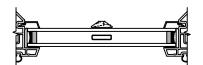
INSULATING GLASS



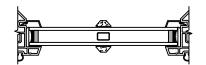
3/4" PROFILED INNERGRILLE



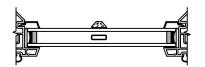
7/8" PUTTY WDL WITH INNERBAR



7/8" PUTTY WDL (EXTERIOR ONLY) WITH 13/16" FLAT INNERGRILLE

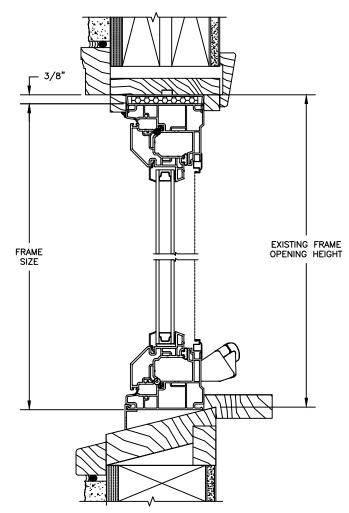


5/8" PUTTY WDL WITH INNERBAR

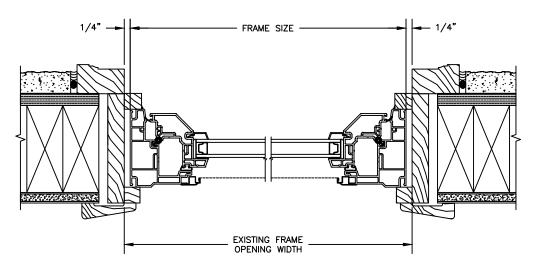


5/8" PUTTY WDL (EXTERIOR ONLY) WITH 5/8" FLAT INNERGRILLE

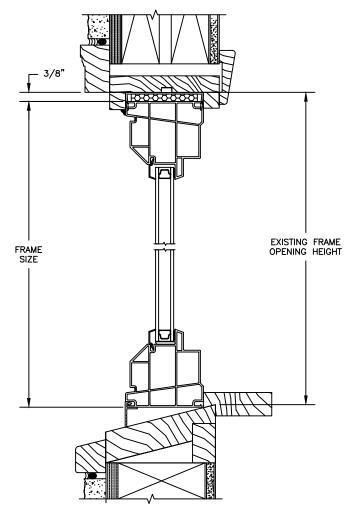
SECTION DETAILS : CONSTRUCTION - OPERATOR SCALE: 3" = 1'-0"



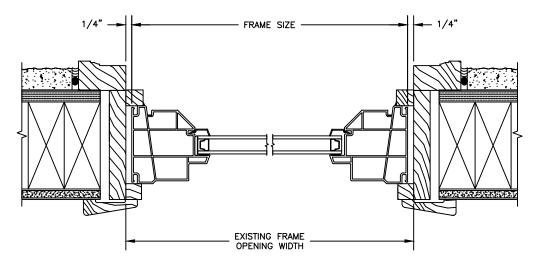
HEAD JAMB & SILL



SECTION DETAILS : CONSTRUCTION - PICTURE SCALE: 3" = 1'-0"



HEAD JAMB & SILL



JAMBS