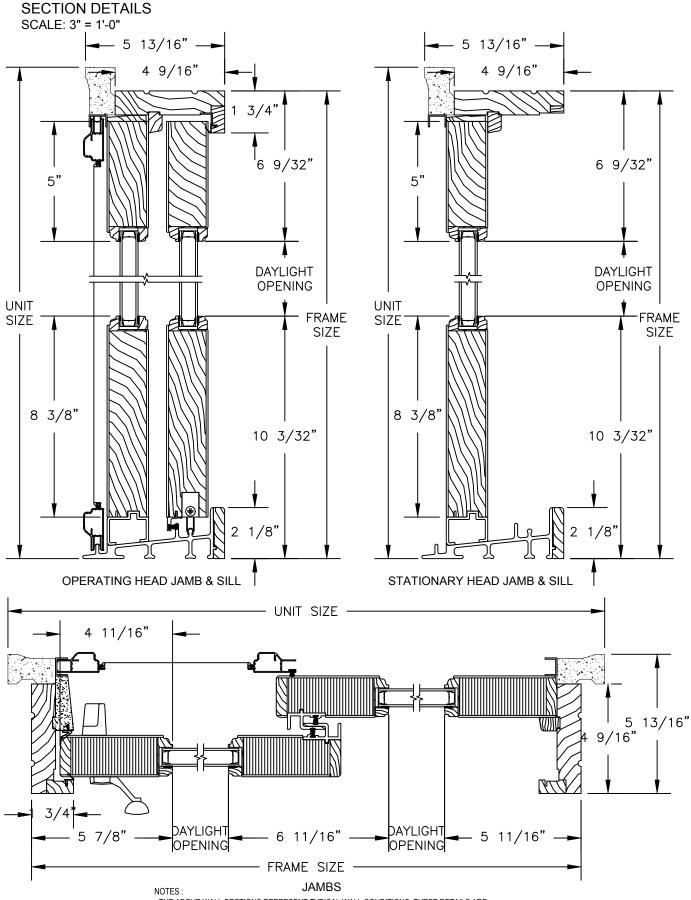
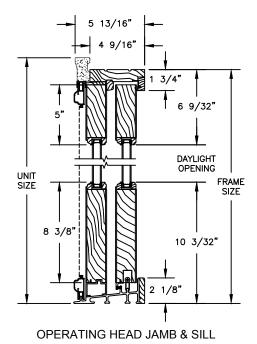
## PRIMED PATIO DOOR - FRENCH SLIDER

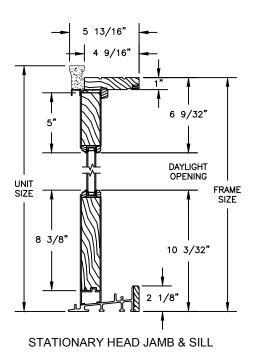


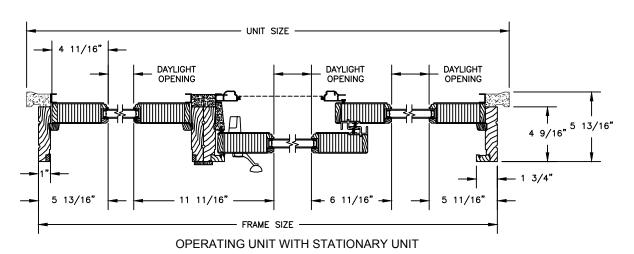
# PRIMED PATIO DOOR - FRENCH SLIDER

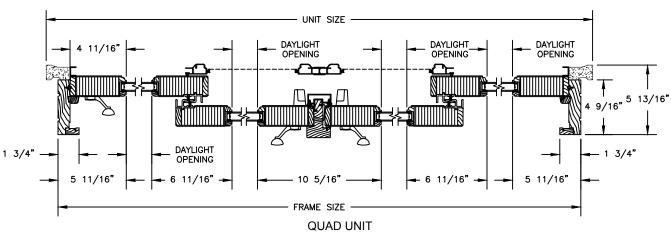
### SECTION DETAILS

SCALE: 1 1/2" = 1'-0"





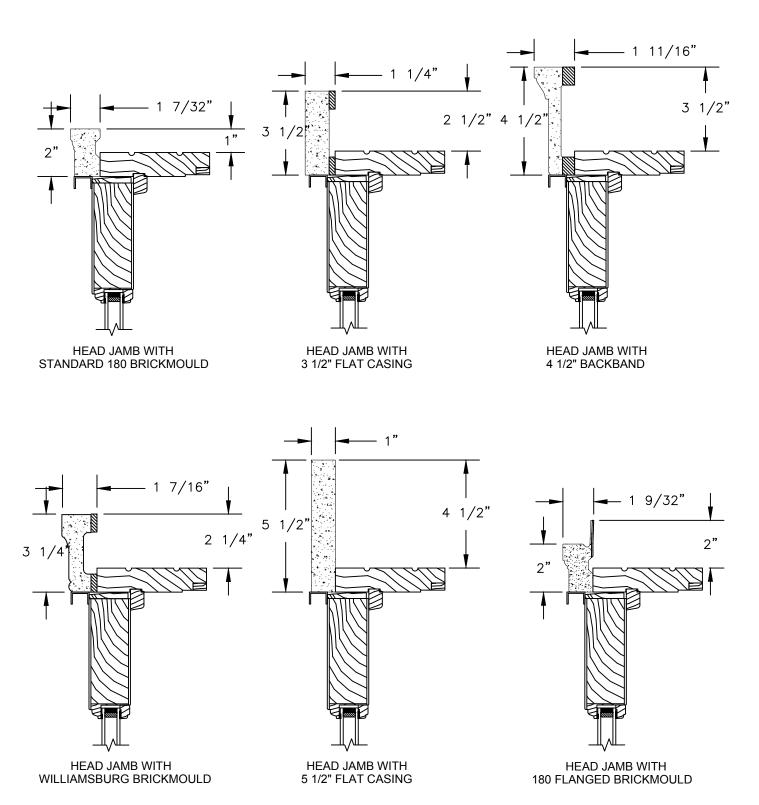




## PRIMED PATIO DOOR - FRENCH SLIDER

**SECTION DETAILS: CASING OPTIONS** 

SCALE: 3" = 1'-0"

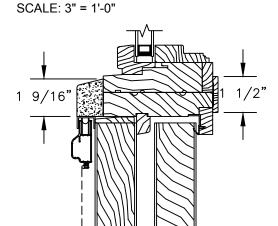


### NOTES:

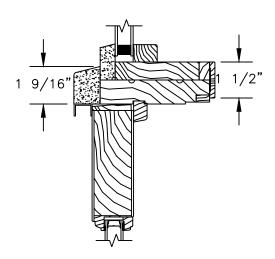
THE ABOVE WALL SECTIONS REPRESENT TYPICAL WALL CONDITIONS, THESE DETAILS ARE NOT INTENDED AS INSTALLATION INSTRUCTIONS. PLEASE REFER TO THE INSTALLATION INSTRUCTIONS PROVIDED WITH THE PURCHASED UNITS.

## PRIMED PATIO DOOR - FRENCH SLIDER

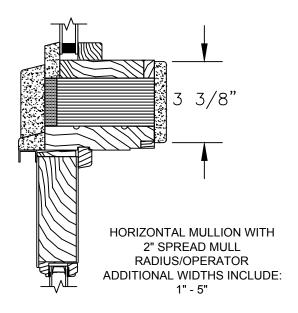
SECTION DETAILS : MULLIONS

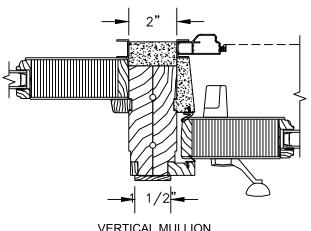


HORIZONTAL MULLION DIRECT SET/OPERATOR

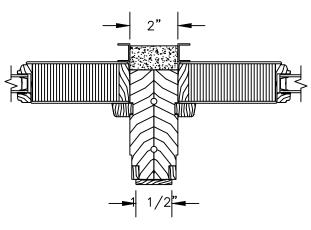


HORIZONTAL MULLION RADIUS/OPERATOR





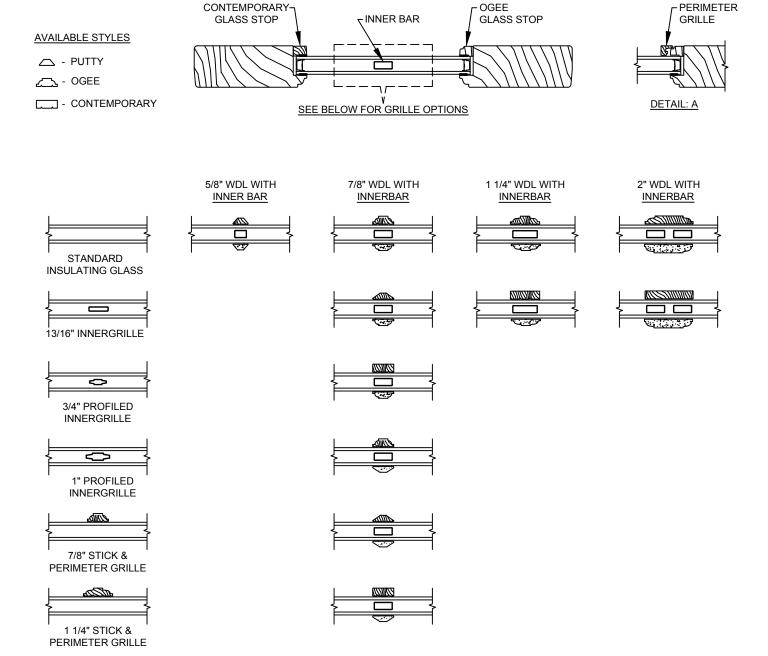
VERTICAL MULLION STATIONARY/OPERATOR



VERTICAL MULLION STATIONARY/STATIONARY

# Pinnacle Series PRIMED PATIO DOOR - FRENCH SLIDER

SECTION DETAILS : GLASS STOP & DIVIDED LITE OPTIONS SCALE: 3" = 1'-0"



#### NOTE

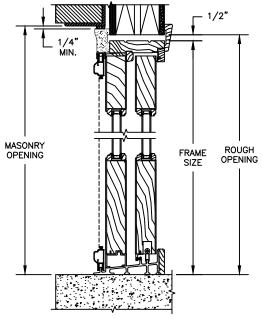
<sup>\*</sup> ALL WDL OPTIONS CAN BE ORDERED WITH OR WITHOUT INNER BAR

<sup>\*</sup> PERIMETER GRILLES ONLY AVAILABLE IN THE 7/8" AND 1 1/4" OGEE STYLE GLASS STOP (SEE DETAIL: A)

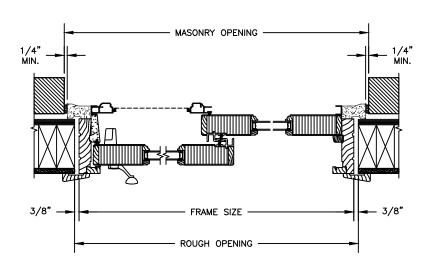
# PRIMED PATIO DOOR - FRENCH SLIDER

**SECTION DETAILS: CONSTRUCTION** 

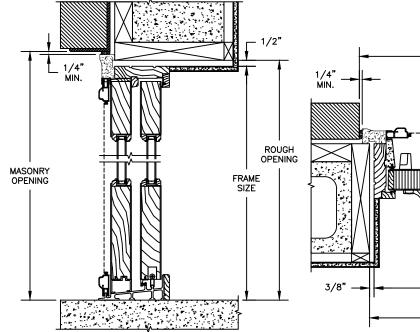
SCALE: 1 1/2" = 1'-0"



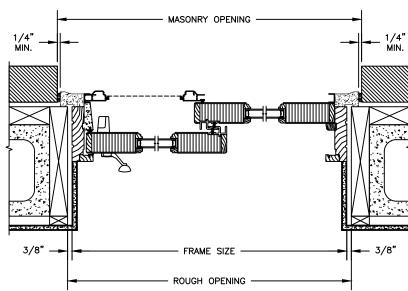
HEAD JAMB & SILL 2 X 4 FRAME WITH BRICK VENEER



JAMBS
2 X 4 FRAME WITH BRICK VENEER



HEAD JAMB & SILL 8" CONCRETE BLOCK WALL WITH BRICK VENEER



JAMBS 8" CONCRETE BLOCK WALL WITH BRICK VENEER

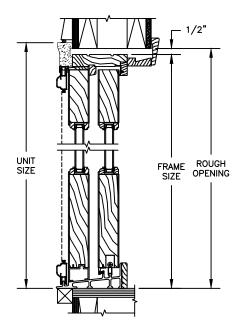
### NOTES:

THE ABOVE WALL SECTIONS REPRESENT TYPICAL WALL CONDITIONS, THESE DETAILS ARE NOT INTENDED AS INSTALLATIONS INSTRUCTIONS. PLEASE REFER TO THE INSTALLATION INSTRUCTIONS PROVIDED WITH THE PURCHASED UNITS.

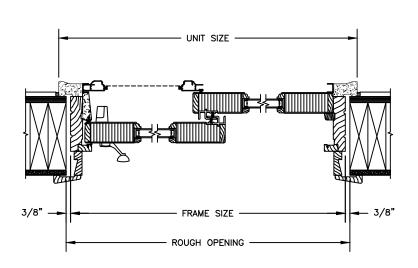
# Pinnacle Series PRIMED PATIO DOOR - FRENCH SLIDER

**SECTION DETAILS: CONSTRUCTION** 

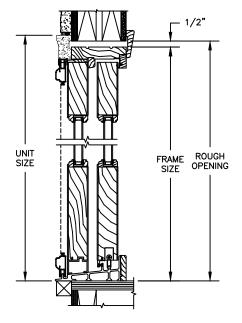
SCALE: 1 1/2" = 1'-0"



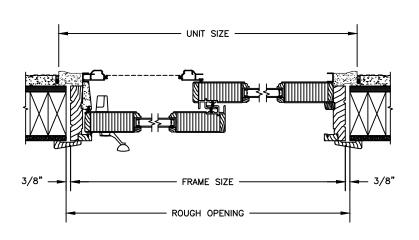
HEAD JAMB & SILL 2 X 6 FRAME WITH SIDING



JAMBS 2 X 6 FRAME WITH SIDING



HEAD JAMB & SILL 2 X 4 FRAME WITH STUCCO



JAMBS 2 X 4 FRAME WITH STUCCO

### NOTES:

THE ABOVE WALL SECTIONS REPRESENT TYPICAL WALL CONDITIONS, THESE DETAILS ARE NOT INTENDED AS INSTALLATIONS INSTRUCTIONS. PLEASE REFER TO THE INSTALLATION INSTRUCTIONS PROVIDED WITH THE PURCHASED UNITS.