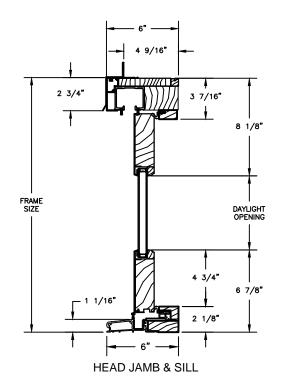
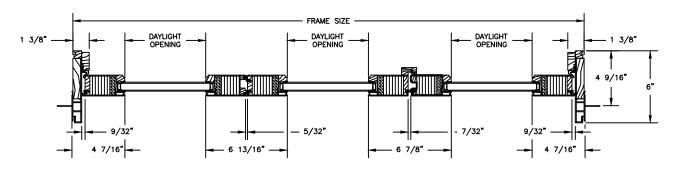
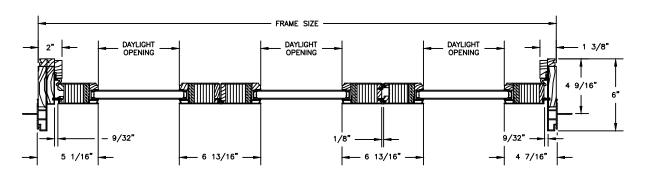
SECTION DETAILS: 4 9/16" JAMB





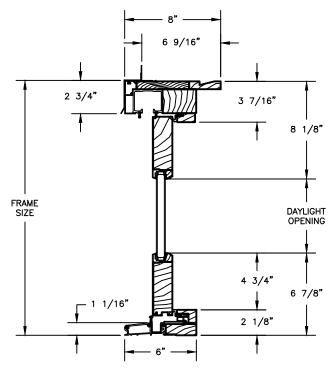
SIDE JAMB W/ ASTRAGAL



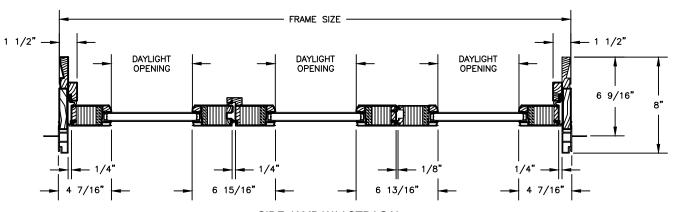
SIDE JAMB W/ JAMB STRIKE

#### CLAD NARROW OUTSWING BI-FOLD DOOR

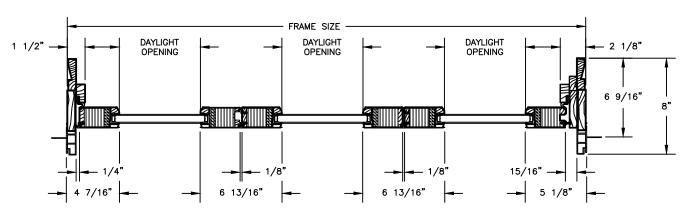
SECTION DETAILS: 6 9/16" JAMB



**HEAD JAMB & SILL** 



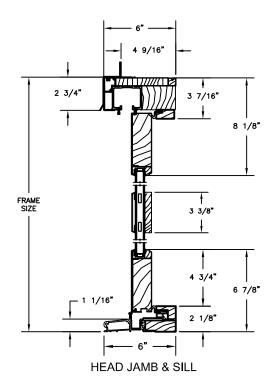
SIDE JAMB W/ ASTRAGAL



SIDE JAMB W/ JAMB STRIKE

#### CLAD NARROW BI-FOLD SIMULATED MIDRAIL

SECTION DETAILS: 4 9/16" JAMB



FRAME SIZE

DAYLIGHT OPENING

DAYLIGHT OPENING

DAYLIGHT OPENING

OPENING

A 9/16"

A 7/16"

A 7/16"

A 7/16"

A 7/16"

DAYLIGHT OPENING

OPENING

DAYLIGHT OPENING

OPENING

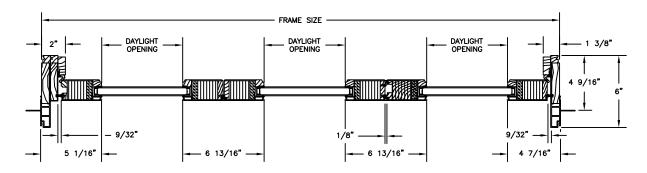
A 9/32"

A 7/16"

A 7/16"

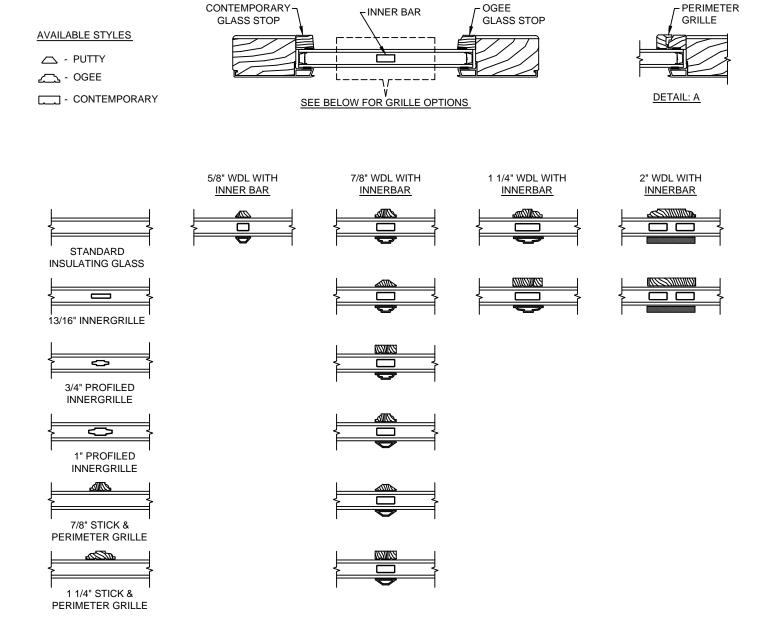
A 7/16"

SIDE JAMB W/ ASTRAGAL



SIDE JAMB W/ JAMB STRIKE

SECTION DETAILS : GLASS STOP & DIVIDED LITE OPTIONS SCALE: 3" = 1'-0"



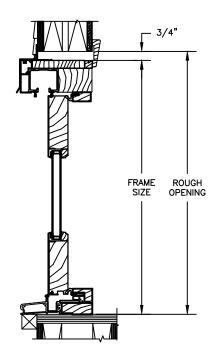
#### NOTE

<sup>\*</sup> ALL WDL OPTIONS CAN BE ORDERED WITH OR WITHOUT INNER BAR

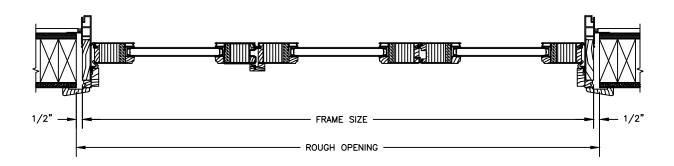
<sup>\*</sup> PERIMETER GRILLES ONLY AVAILABLE IN THE 7/8" AND 1 1/4" OGEE STYLE GLASS STOP (SEE DETAIL: A) 8/1/16

### CLAD NARROW OUTSWING BI-FOLD DOOR

SECTION DETAILS : CONSTRUCTION

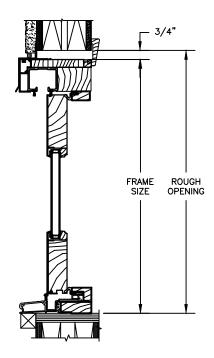


HEAD JAMB & SILL 2 X 6 FRAME WITH SIDING

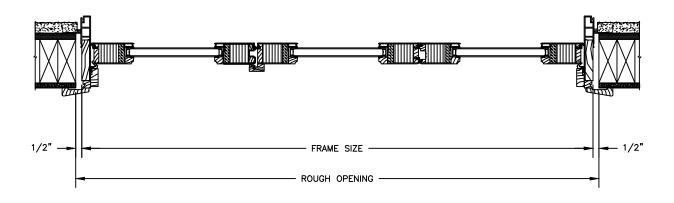


JAMBS 2 X 6 FRAME WITH SIDING

SECTION DETAILS: CONSTRUCTION



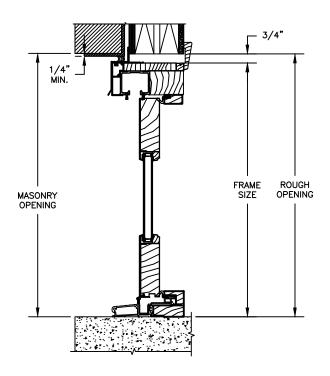
HEAD JAMB & SILL 2 X 4 FRAME WITH STUCCO



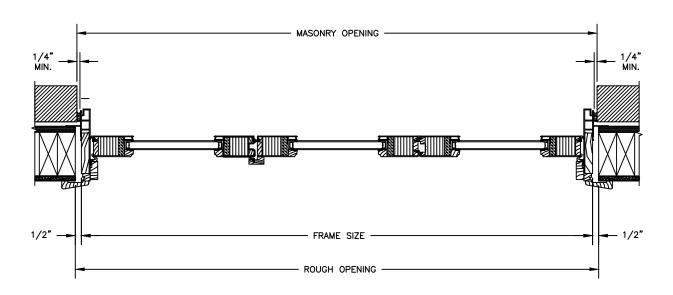
JAMBS 2 X 4 FRAME WITH STUCCO

#### CLAD NARROW OUTSWING BI-FOLD DOOR

SECTION DETAILS : CONSTRUCTION



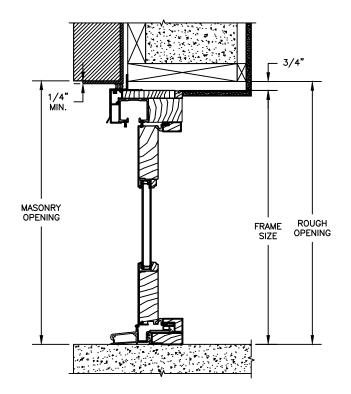
HEAD JAMB & SILL 2 X 6 FRAME WITH BRICK VENEER



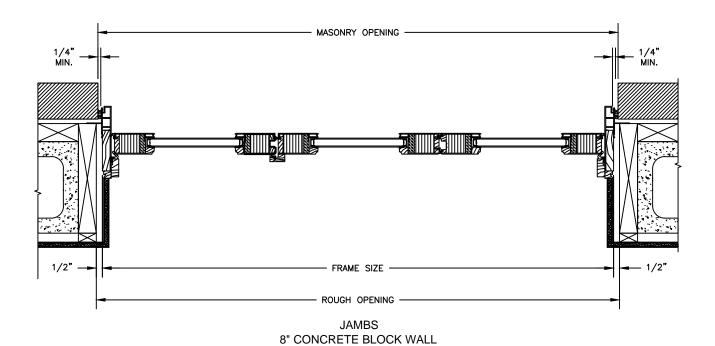
JAMBS
2 X 6 FRAME WITH BRICK VENEER

SECTION DETAILS: CONSTRUCTION

SCALE: 1 1/2" = 1'-0"



HEAD JAMB & SILL 8" CONCRETE BLOCK WALL WITH BRICK VENEER



WITH BRICK VENEER